Updated as of 11th May 2015 **EDUCATION**



FIRST QUARTER 2015 - REFUGEE COMPONENT

Funding Status

25% - \$20m

of the total requested funds under **EDUCATION** sector have been received

Total Requested (USD)	\$80,557,770		
Funds Received (USD)	\$20,229,949		
Requested but not funded (USD)	\$60,327,821		

Distribution of received funds per Agency (sorted by total requested)

Agency	Total Requested (in USD)	Received (in USD)	% Received
UNICEF	\$42,354,500	\$5,200,154	12.3%
SCI	\$11,413,738	\$8,918,648	78.1%
NRC	\$3,819,000	\$3,174,211	83.1%
UNHCR	\$3,098,087	\$91,497	3.0%
FCA	\$2,769,760	\$500,000	18.1%
WVI	\$1,950,000	\$539,917	27.7%
LWF	\$740,000	\$342,000	46.2%
WarChild UK	\$645,000	\$110,000	17.1%
JEN	\$500,500	\$384,980	76.9%
KnK	\$454,400	\$881,352	194.0%
ActionAid	\$269,200	\$71,566	26.6%
ICMC	\$195,667	\$15,624	8.0%
Grand Total	\$80,557,770	\$20,229,949	25.1%

Participating Agencies (Reporting Status in 1st Quarter)

25 Requested

19 Reported (89% of total sector appeal)

5 Not Reported (11% of total sector appeal)

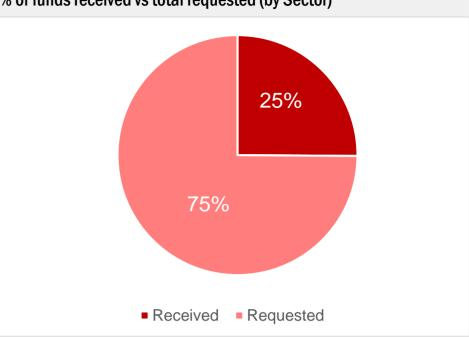
Agencies without funding

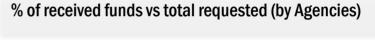
8 Agencies without funding

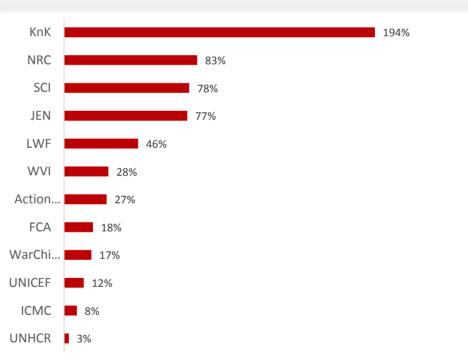


Note: No direct funds received by these agencies from donors.

% of funds received vs total requested (by Sector)







For more information on this sector, please contact the sector chair: Farrukh Mirza, UNICEF, fmirza@unicef.org

Disclaimer: This FTS is based on funds received by refugee response partners in Jordan. It only covers the inter-agency appeal for the refugee pillar of the 3RP, in support of the Jordan Response Plan (JRP). The JRP FTS remains the authoritative source for funds pledged and allocated to the JRP log-frame. For more information, see http://www.jrpsc.org/financial-tracking/

For more information on FTS, contact:

tyler@unhcr.org, rehmank@unhcr.org

Agencies reported























mec₩

















