## **November Statistical Dashboard**



The monthly dashboard summarizes the progress made by partners involved in the Lebanon Crisis Response and highlights trends affecting people in need. Partners in Lebanon are working to: 1) ensure humanitarian assistance and protection for the most vulnerable among the displaced from Syria and poorest Lebanese; 2) strengthen the capacity of national and local delivery systems to expand access to and quality of basic services; and 3) reinforce Lebanon's economic, social, institutional and environmental stability.

#### 2016 Planning Figures



**5.9 million** Estimated population living in Lebanon



3.3 million
People in need

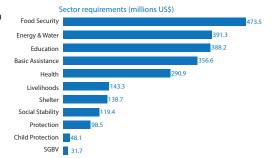


**1.5 million**Displaced Syrians

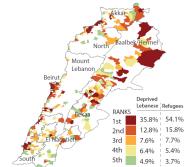


300,000 Palestinians (PRS and PRL)

# 3 2016 Funding Requirements US\$ 2.48 billion



### 251 Most Vulnerable Cadastrals



Basic Assistance	reached / target
# of households profiled	77,176 / 136,000
# of Syrian households receiving multi-purpose cash transfers (every month)	53,221/ 124,800
# of Palestinian refugee households receiving multi-purpose cash transfers (every month)	10,730 / 11,200
Total USD amount distributed in multi-purpose cash (Syr & Pal)	\$95 m / \$183 million
# of households receiving seasonal cash grants or vouchers	131,149 / 210,000
0%	100%

Minimum Expenditure Basket (MEB) <sup>1</sup>	114 \$/capita/month
Survival Minimum Expenditure Basket (SMEB) <sup>1</sup>	87 \$/capita/month
Syrian refugee households living on less than MEB <sup>9</sup>	71%
Syrian refugee households living on less than SMEB <sup>9</sup>	53%

Education Education	reached / target
# of children (3 - 5 years) enrolled in formal or non-formal Early Childhood Education	3,658 / 51,400
# of targeted children (5 – 17 years) enrolled in formal education (primary or secondary)	154,021* / 202,808
# of targeted children (5 – 17 years) enrolled in non-formal education and life-skills	55,065 / 132,600
0% * This data includes children in kindergarten	100%

School aged Syrian refugee children (age 3-17) <sup>2</sup>	477,034
School aged Palestinian refugees from Syria (age 3- 17) <sup>3</sup>	10,950
# of public schools operating second shifts for the 2016-17 school year4	330
% of Syrian refugee children aged 6-14 who are out of school <sup>9</sup>	48%

Energy & Water	reached / target
# of people with sufficient safe water supply at an adequate level of service	1,093,822 / 1,343,137
# of people with access to appropriate sanitation facilities and services	411,241 / 467,172
# of people benefiting from improvements to municipal solid waste management systems at the local/municipal level	1,024,245 / 2,084,494
	1,024,245 / 2,084,494 375,938 / 863,296

Households by main source of drinking water		
Bottled water	42%	
Water network	27%	
Protected well	8%	
Public water taps	5%	
Trucked water (private provider)	5%	
Unprotected well	3%	
Trucked water (UN/NGO provided)	3%	
Protected spring	3%	

Food Security	reached / target
$\hbox{\it\# of vulnerable people reached with food assistance (September, various modalities)}\\$	829,430 / 934,320
Total USD transferred as cash for food	\$203 m / \$ 344.8 million
# of farmers with enhanced farming production	2,624 / 22,700
# of people supported for employment in the agriculture sector	2,181 / 30,000
# of people supported for improved nutritional practices	4,658 / 10,000
0%	100%

WFP food vouch	er amount <sup>6</sup>	27 \$/pe	erson/month
Percentage of Sy	rian househo	olds with foo	d security <sup>9</sup>
32%	25%	11%	7%
2013	2014	2015	2016

Health	reached / target
# of primary health care consultations provided	1,549,194 / 3,204,000
# of persons assisted with their hospital bills	69,741 / 128,500
# of staff receiving salary support at central, peripheral and	d public health centre level 108 / 283
0%	100%

Syrian Children (0 to 59 months old) <sup>9</sup>			
	2013	2016	
Boys	2.90%	2.80%	
Girls	1.60%	1.60%	
All	2.20%	2.30%	

Prevalence of Global Acute Malnutrition (GAM)

Livelihoods	reached / total
# micro, small and medium enterprises (MSME) & cooperatives supported	1,468 / 1,800
# of targeted vulnerable people working on public infrastructure/ environmental assets upgrading	6,934 / 65,000
# people trained and/or provided with marketable skills and services	23,595 / 54,159

Adult Syrian refugees working at least one day in the month preceding the visit in which they were profiled <sup>9</sup>	36%
Host community members report an increase of unemployment since the beginning of the crisis	90%
Youth unemployment rate before the crisis	34%

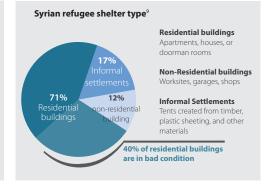
Protection, SGBV and Child Protection	
	reached / total
# of individuals enrolled for the first time in life skills activities in community centers	19,204 / 17,000
# of individuals who received individual legal counseling on obtaining legal stay documentation	15,063 / 30,000
# of individuals who received individual legal counseling on birth registration	26,959 / 50,000
# of interventions to mitigate protection concerns and ensure access to services (includes referrals)	14,698 / 20,000
# community leaders and gatekeepers trained and/or engaged on GBV	1,434 / 4,500
# individuals accessing psycho-social support in safe spaces	70,463 / 120,000
# of girls and boys who are survivors or at risk receiving specialist child protection support	9,062 / 8,304
# of girls and boys participating in structured, sustained child protection or psychosocial support programmes	205,830 / 152,682
# of individuals (girls, boys and caregivers) reached with community mobilization, awareness or information	559,955 / 402,470
# of people trained on child protection	5,753 / 2,550
0%	100%

Total registered Syrian refugees <sup>2</sup>	1,017,433
Percentage of Syrian refugee who are women and children <sup>2</sup>	79%
Residency permit fee per person (age 15+)	USD 200
% of children under 18 years with disabilities <sup>9</sup>	2%
% of youth aged 18-24 with disabilities <sup>9</sup>	3%
Documents required to obtain legal re	esidency (for

Documents required to obtain legal residency (for UNHCR-registered refugees) include:

- · certified copies of a lease agreement or real-estate deed;
- certified attestation from a mukhtar (village leader) that the landlord owns the property;
- notarized pledge not to work; and
- $\boldsymbol{\cdot}$  proof of financial means or support received.

Shelter	
	reached / total
# of people benefiting from weatherproofing in informal settlements	142,785 / 224,464
# of people benefiting from rehabilitation of substandard buildings	54,582 / 147,353
# of people benefiting from weatherproofing or weatherproofing and WASH upgrades of substandard buildings	21,044 / 60,566
# people who received conditional cash for rent	5,692 / 57,468



Social Stability	
# community & municipal support project implemented to alleviate resource pressure	reached / total
and reduce tensions	199 / 732
# new dispute resolution and conflict prevention mechanisms established	35 / 32
# youth and children engaged in social stability initiatives	3,986 / 12,550
0%	100%

Number of vulnerable cadastres where population has increased by 50% or more	114
Percentage of municipalities too small to provide any local services	70%
Percentage of host and displaced communities members reporting multiple causes of tensions	55%

0%

100%

Sources:

Vulnerability Assessment of Syrian Refugees (VASyR) 2015, http://data.unhcr.org/syrianrefugees/download.php?id=10006

2 UNHCR refugee data, as of 31 September 2016

3 UNRWA, 2015

<sup>&</sup>lt;sup>4</sup>UNHCR 2016
<sup>5</sup> Interagency Shelter Survey 2015
<sup>6</sup> World Food Programme January 2016 Update, http://data.unhcr.org/syrianrefugees/download.php?id=10220
<sup>7</sup> Interagency Social Stability December 2016 Update, http://data.unhcr.org/syrianrefugees/download.php?id=10171
<sup>8</sup> Winistry of Public Health
<sup>9</sup> 2016 VASyR results, http://data.unhcr.org/syrianrefugees/download.php?id=12482