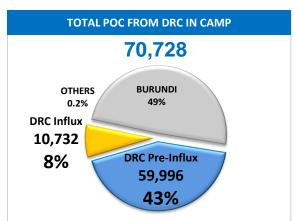
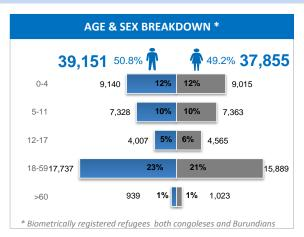
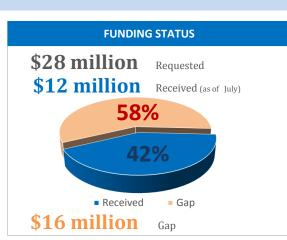


## **KEY FIGURES**











# **PROTECTION**

# of individuals who received MSR support (PSS, legal, medical and safety)

300 Target:

48% Gap/Target:

Current: 156

% of at risk children identified screened and registered

100% Target:

Current:

61% Gap/Target:

Target reached or exceeded

UNHCR gratefully acknowledges generous support from following donors:









**EDUCATION** 

% of children aged 6-14 yrs

Gap/Target: No gap

in secondary education

Gap/Target: No gap

Target borderline (≥75% of the target)

Target:

Current:

Target:

Current:

enrolled in primary education

75%

92%

% of children aged 15-18 enrolled

50%







# **HEALTH**

Crude Mortality Rate (CMR) - per 1,000 population/month

0.7 Target:

Current: 0.3

Gap/Target: No gap

Under 5 Mortality Rate (U5MR) per 1,000 population/month

1.5 Target:

0.6 Current:

Gap/Target: No gap

Target not met (<75% of the target)

**CENTRAL** 

**EMERGENCY** 

RESPONSE FUND

latrines

NRC

Gap/Target: No gap

## **WASH**

# litres of safe drinking water per persons per day

20 Target:

19 Current:

Gap/Target:

% of households with family

40% Target:

Current:

# **FOOD**

% of refugees receiving timely monthly food assistance

Target:

0.2% Gap/Target:

100%

Current: 99.9% (1)

% of required food quantity distributed (2,100 kcal)

100% Target:

Current:

11% Gap/Target:

### **SHELTER**

% of households living in adequate dwellings (Transitional Shelters)

No Fund Target:

92% Current:

Gap/Target: N/A

# of educational facilities constructed or improved

No Fund Target:

Current:

N/A Gap/Target:

UNHCR gratefully acknowledges generous support from following partners in Nyarugu Camp:









World Health



**Good Neighbors** 







**@UNHCR** 



