





High Areas Pr				Date generated dd / mm / yyyy 30/09/2012						
Country	93	anistan	UN Region	100%						
	1. DEMOGRAPHIC AND SOCIAL PROFILE									

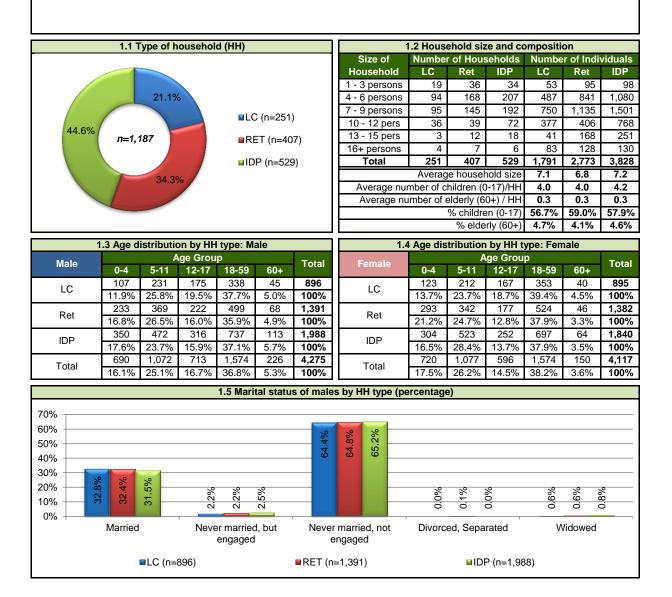
NB: Figures and values in the profile only represent the population surveyed in household survey, not the total Afghanistan population, unless stated otherwise.

#### Summary

Of the 1,187 households surveyed in Western Region, 251 (21.1%) were local community households, 407 (34.3%) were returnee households and 529 (44.6%) were IDP households. The households encompass a combined total of 8,392 individuals with a gender ratio of 1.0 male for each female.

The average household size was revealed by the survey to be 7.1 of the local community, 6.8 persons among returnees and 7.2 persons among IDPs. Children (0-17 years) account for over half the average household size across all three groups with a gender ratio of 1.0 boy for each girl.

The elderly (aged 60+) were found to constitute 4%-5% of the population across all three household types. Approximately 2% of the population reported to be widowed, with six times as many widows as widowers.



## **UN**OPS





Areas I	Return Regional ofile		Western Region, HRA Profile								
Country	93 Afgh	anistan	UN Region	WR	Westerr	n Region		С	Completion Percentage	100%	
			1.6	Mari	tal status	s of female	es by l	HH typ	e (percentage)		
80%	33.4% 33.4% Marrie	д 34.8%	Never	5.0%	2.0%	26.7%	60.5%	29.5%	x x x O O O O O O O O O O t Divorced, Separated	Widowed	
	Warne	∎LC (n=	er	married, but Never married, not ngaged engaged RET (n=1,382)					■IDP (n=1,840		





High Return Areas Regional Profile				Western	Regio	on, HRA Profile	Date generated dd / mm / yyyy
					•		30/09/2012
Country 93 Afghanistan		UN Region WR West	ern Region	Completion Percentage	100%		

#### 2. MIGRATION PROFILE

#### Summary

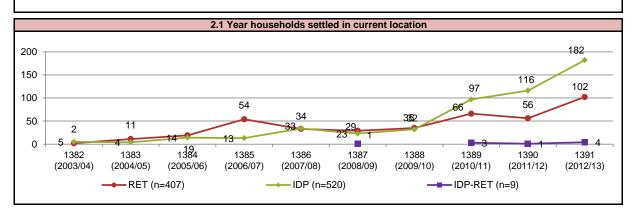
Among the households surveyed, the year 1391 (2012/13) witnessed the largest number of returnee arrivals in western region with 102 returnee households choosing to settle in three different HRAs. Also, the year 1391 (2012/13) witnessed the largest number of IDP arrivals with 182 IDP households choosing to settle in different HRAs. Prior to 1391 (2012/13), on average, approximately 34 returnee households per year have chosen to settle in the area. Prior to 1391 (2012/13), an average 38 IDP households per year have chosen to settle in western region.

Of returnee and IDP households that have settled in Afghanistan in the last two years, 39.2% of returnee and 57.4% of IDP households stated that they did so voluntarily. Of these, 96.8% of returnee and 98.3% of IDP households stated that they intend to remain in the area.

All returnee households had sought asylum in either Pakistan (41.8%) or Iran (58.2%) with 83.5% stating that they did so due to economic reasons. Over four-fifths also cited safety reasons due to conflict and over two-fifths cited family reasons. A further, over one-quarter of returnee households stated that they sought asylum due to harassment/discrimination reasons.

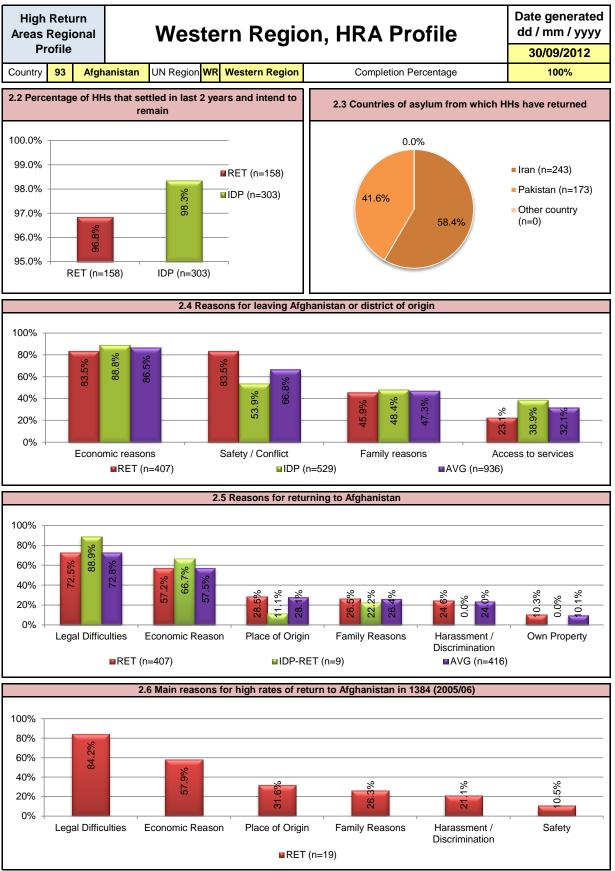
Among IDP households, over four-fifths cited economic reasons and over two-quarters stated safety reasons due to conflict as the main reasons for having fled their districts of origin. Approximately two-quarters also cited family reasons as having influenced their decision to move. A further, one-third stated that they have fled their districts of origin because of access to services.

Approximately three-quarters of households stated that legal difficulties were the main reason of returning back to Afghanistan. Further, over two-quarters stated economic reasons as having influenced their decision to return. A further over one-quarter of households returned to Afghanistan because it is their place of origin. One-quarter also stated that they have returned back to Afghanistan because of family reasons.









UNHCF





High Return Areas Regional	Western Regio	on, HRA Profile	Date generated dd / mm / yyyy
Profile		•	30/09/2012
Country 93 Afgl	anistan UN Region WR Western Region	Completion Percentage	<mark>100%</mark>
	3. HOUSING ST	TATUS PROFILE	
ummary			
community house wellings. The se households (27.0	eveal that single family houses are holds, 56.8% of returnee household cond most common dwelling type a %) is shared apartment while part of a vellings among all household types an	Is and 57.8% of IDP households among local community househol a shared house among returnee ho	living in this type o ds (25.5%) and IDI puseholds (30.0%).
ind 24.1% occup	nunity households, 305% occupy they two-room dwellings. Among retur most common followed by three-roseholds.	nee (46.6%) and IDP households	s (44.0%), two-roor
34.9%) and IDP 29.2%) and IDP	oking facilities, a vast majority of loca households (38.4%) have a separa households (31.2%), kitchen is pa holds, kitchen is in a separate room o	ate room for kitchen in the dwelli rt of the room in dwelling while	ng. Among returne with 33.5% of loca
3.1 Type o	f dwelling occupied by HH type	3.2 Construction material of exteri	or walls by HH type
50% N B Single Family House LC (n=251) ■RE	Shared Part of a Separate Apartment Shared House Apartment T (n=407) IDP (n=529) AVG (n=1.187)	50% 50% 0% Fired Brick/S ■LC (n=251) ■RET (n=407) ■IDP (n	
3.3 Constru	ction material of roof by HH type	3.4 Kitchen/cooking facilitie	s by HH type
100% 90% <sup>№</sup> 80% <sup>■</sup> LC (n=251) <b>■</b> RE	8 8 5   8 5 5   8 5 5   7 (n=407) ∎IDP (n=529) ∎AVG (n=1.187)	100% 50% %	elling separate room tent) outside the dwelling
	parate room for kitchen by HH type	3.6.1 Number of rooms occup	bied by HH: LC
100% 80% 60% 40% 20% 0% Open	%0.1 %6.5 %6.5 %0.5 %0.7 %0.79 %0.79 %0.79 %0.79 %0.79 %0.79 %0.79 %0.79 %0.79 %0.79 %0.79 %0.70 %00 %00 %00 %0 %0 %0 %0 %0 %0 %0 %0 %0	40% 30% 20% 10% 2 Rooms 3 Rooms	4 Rooms

# **WUN**OPS





High Return Areas Regional	Weste	rn Regio	on, HRA Profile	Date generated dd / mm / yyyy				
Profile Country 93 Afe	<mark>ghanistan</mark> UN Region <mark>WR</mark>	Western Region	30/09/201   n Completion Percentage 100%					
3.6.2 Num 50% 40% 30% 20% 10% 9% 1 Room	2 Rooms RET (n=407)	HH: RET	3.6.3 Number of rooms occupied 50% 40% 30% 20% 10% 1 Room 2 Rooms 3 Rooms ■IDP (n=529)	4 Rooms 5 Rooms				





High Return Areas Regional Profile Country 93 Afg				Date generated dd / mm / yyyy 30/09/2012			
Country	Country 93 Afghanistan			UN Region <mark>W</mark>	R Western Region	Completion Percentage	100%
				4. W	ATER, ELECTRICIT	Y, FUEL AND SANITATION	

**Water**: Open well is the main source of water for 52.2% of local community households, 51.6% of returnee households and 56.1% of IDP households and it is located on average 1 minutes away from all three household types. Proportionally more local community households (37.5%) have access to hand pump compared to returnee households (23.1%) and IDP households (16.4%), which is located 3 minutes away from local community households, 10 minutes from returnee and 7 minutes away from IDP households. On the other hand, more IDP households (25.7%) have access to piped water source than 4.0% of local community households and 21.6% of returnee households. Also less than 6% of all three household types have access to kariz.

**Electricity**: Of the 1,187 households surveyed, a total of 947 (79.8%) reported to have had access to an electricity supply in the 30 days prior to being surveyed. Electric grid was the most important source of electricity among 97.9% of local community households, 44.6 of returnee households and 54.5% of IDP households. Solar power the second most common electricity source provides electricity for 1.7% of local community, 36.3% of returnee and 33.1% of IDP households. Proportionally, more returnee households (18.8%) have access to battery than IDP households (10.7%) and local community households (0.4%). Only 0.7% of IDP households use government generator for electricity.

**Fuel**: During the winter months, firewood is the main source of heating among 73.3% of local community households, 58.6% of returnee households and 62.5% of IDP households. Bushes, twigs/branches and straw also provides heating source for 1.6% of local community, 20.2% of returnee and 15.3% of IDP households. Proportionally, less returnee households (5.7%) use animal dung for heating than local community households (12.4%) and IDP households (9.5%). A further, 7.2% of local community, 4.4% of returnee and 4.2% of IDP households didn't have any heating at home.

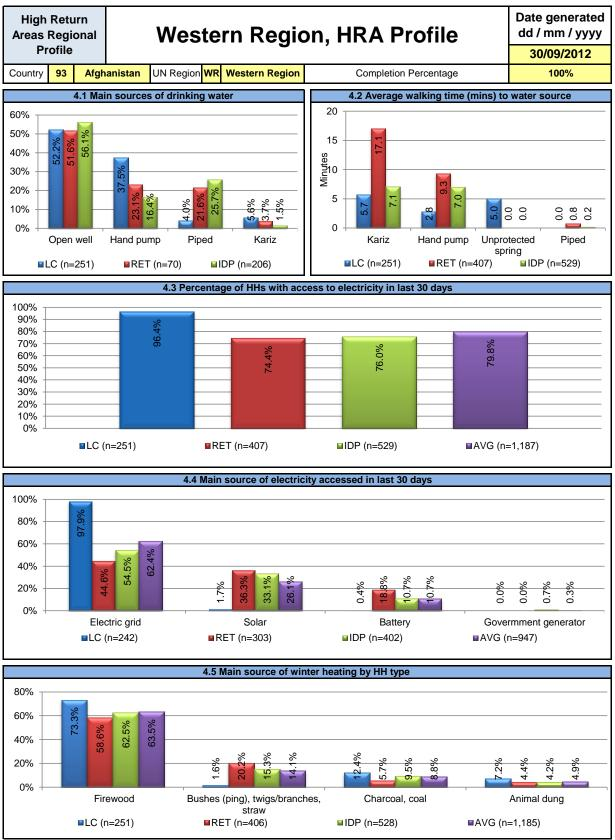
The main source of cooking fuel in past 30 days for local community (50.2%), returnee (74.2%) and IDP households (70.3%) is gas. 41.0% of local community uses firewood for cooking which is significantly higher than 11.5% of returnee households and 13.1% of IDP households. Proportionally less local community households (2.8%) use bushes, twigs/branches and straws for cooking than 10.8% of returnee households and 13.1% of IDP household types use animal dung for cooking.

**Sanitation**: 96.0% of local community, 84.5% of returnee households and 88.7% of IDP households have access to a traditional covered latrine. Proportionally more returnee households (9.1%) use open pit latrines more than local community (2.0%) and IDP households (6.0%). Small percentages of families are using improved latrine and dearan also.

Surveyors took note of whether any garbage or pools of stagnant water were observed in close proximity to the households they interviewed. 57.2% of local community households, 43.7% of returnee households and 44.6% of IDP households didn't have any garbage near their dwellings. A further, 40.8% of local community households, 53.8% of returnee households and 53.7% of IDP households had little garbage near their dwellings. Approximately less than 3% of all three households had a lot of garbage near to their dwellings. Also, over 94% of all three household types didn't have any stagnant water near their dwellings. In addition, 6.4% of local community households, 1.7% of returnee households and 2.5% of IDP households had little stagnant water near their dwellings.

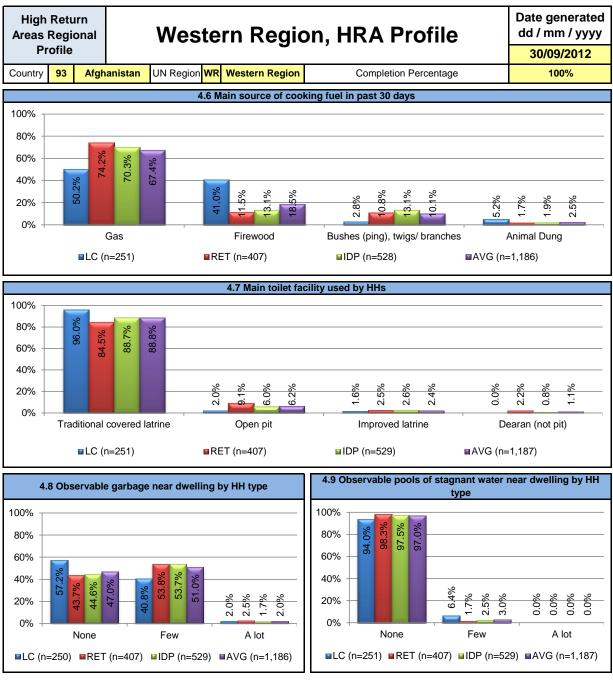












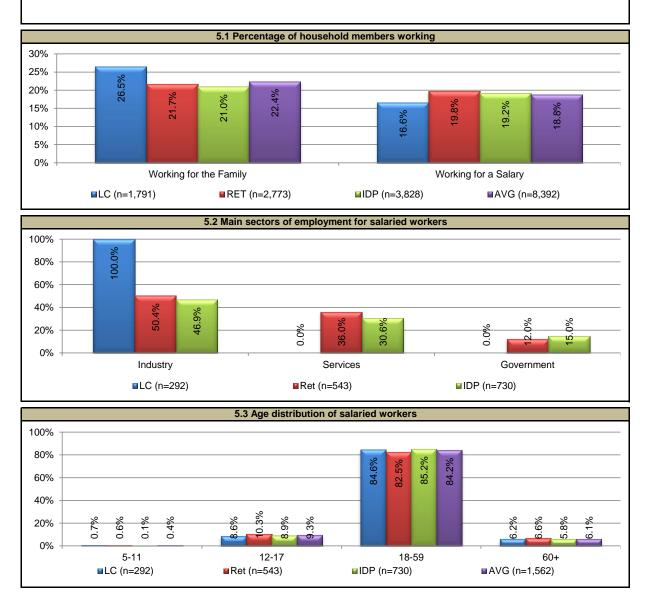




High Return Areas Regional Profile Country 93 Afg				Date generated dd / mm / yyyy 30/09/2012							
Country	93	Afgh	anistan	UN Region <mark>V</mark>	VR Western Regio	n Completion Percentage	100%				
	5. LABOUR & LIVELIHOODS										

According to survey findings, 26.5% of local community members, 21.7% of returnee and 21.0% of IDP members are engaged in working for the family of which 72.6% of local community, 89.7% of returnee and 89.8% of IDP members are female. A further 16.6% of local community members, 19.8% of returnee and 19.2% of IDP members are working for a salary of which over 93% in all three groups are male. Industry represents the main employment sector for 100.0% of local community, 50.4% of returnees and 46.9% of IDP members. Services sector is the second most common sector with engaging 36.0% of returnees and 30.6% of IDP members. Government sector also provides job opportunity for 12.0% of returnees and 15.0% of IDP members.

Among those aged 12-17 years, 24 local community, 32 returnee members and 59 IDPs were reported to be working. A further, 2 local community members and 2 IDP members aged 5-11 years were also reported to be in work.







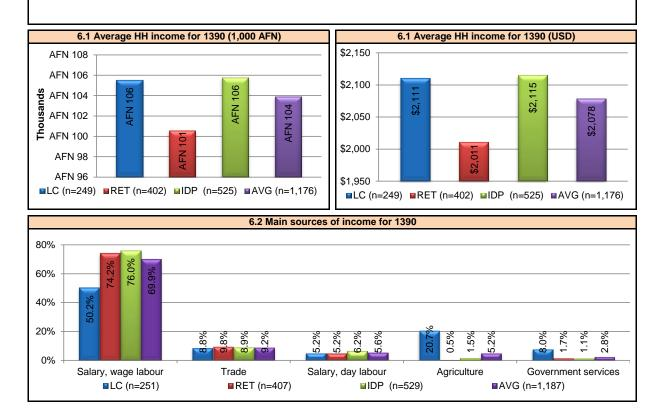
High Retu Areas Regio Profile			Date generated dd / mm / yyyy 30/09/2012								
Country 93	anistan	UN Region	100%								
	6. HOUSEHOLD INCOME, DEBT, ASSETS AND EXPENDITURES										

**Income**: Average household income in 1390 was USD 2,111 among local community households, USD 2,011 among returnee households and USD 2,115 among IDP households. Wage labour was the primary source of income for 76.0% of IDP households, 74.2% of returnee households and 50.2% of local community households. Trade was also a significant income source for 9.8% of returnee households, 8.8% of local community households and 8.9% of IDP households. Remaining households all relied upon day labour, agriculture and government services in varying proportions.

Average household debt was revealed to be USD 1,859 among IDP households, USD 1,815 among local community households and USD 1,651 among returnee households.

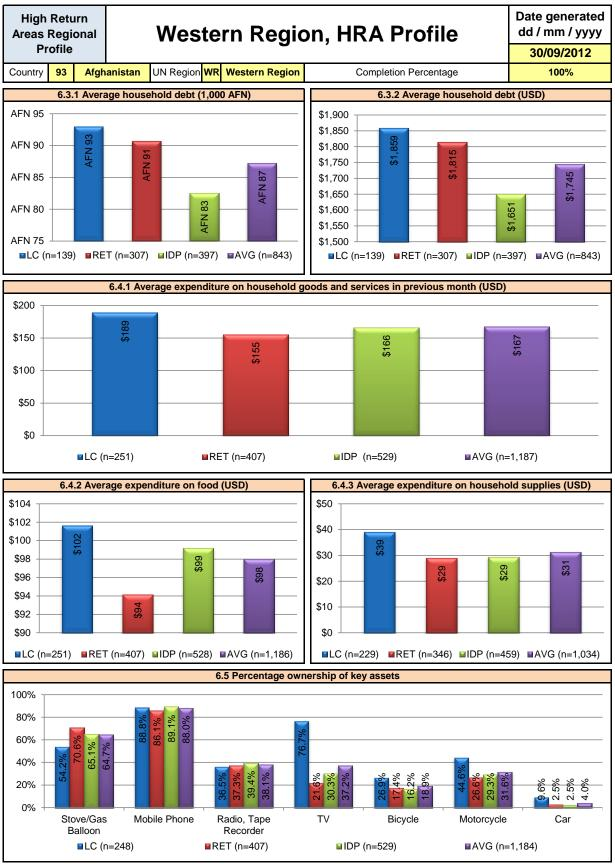
**Expenditure**: Average household expenditure in the month prior to being surveyed was USD 189 among local community households, USD 155 among returnee households and USD 166 among IDP households. A marginally larger proportion of monthly expenditure was spent on food supplies among local community households (53.8), returnee households (60.6%) and IDP households (59.6%).

**Assets**: With regard to ownership of key household assets, 54.2% of local community households, 70.6% of returnee households and 65.1% of IDP households own a stove/gas balloon. A mobile telephone is owned by 88.8% of local community households, 86.1% of returnee households and 89.1% of IDP households. In the range of (35%-40%) in all three household groups own radio. Proportionally more local community households (76.7%) own TV compared to IDP households (30.3%) and returnee households (21.6%). Similarly, more local community households (71.5%) own motorcycle and bicycle in comparison with IDP households (45.5%) and returnee households (44.0%). Proportionally more local community households (9.6%) own cars than 2.5% of both returnee and IDP households.









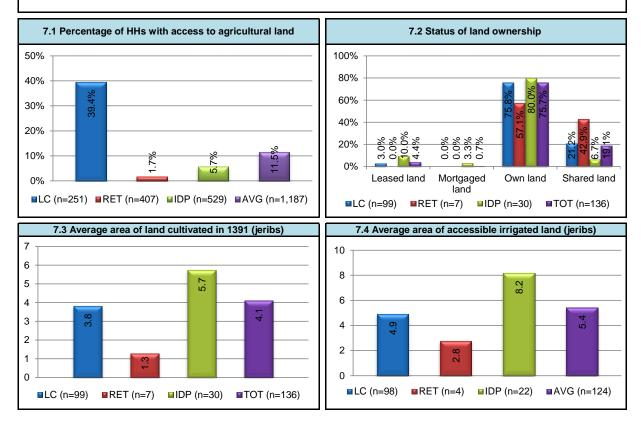




High Return Areas Regional Profile		Date generated dd / mm / yyyy									
	anistan	UN Region V	/R Western Region	Completion Percentage	30/09/2012 100%						
	7. AGRICULTURE & LIVESTOCK										

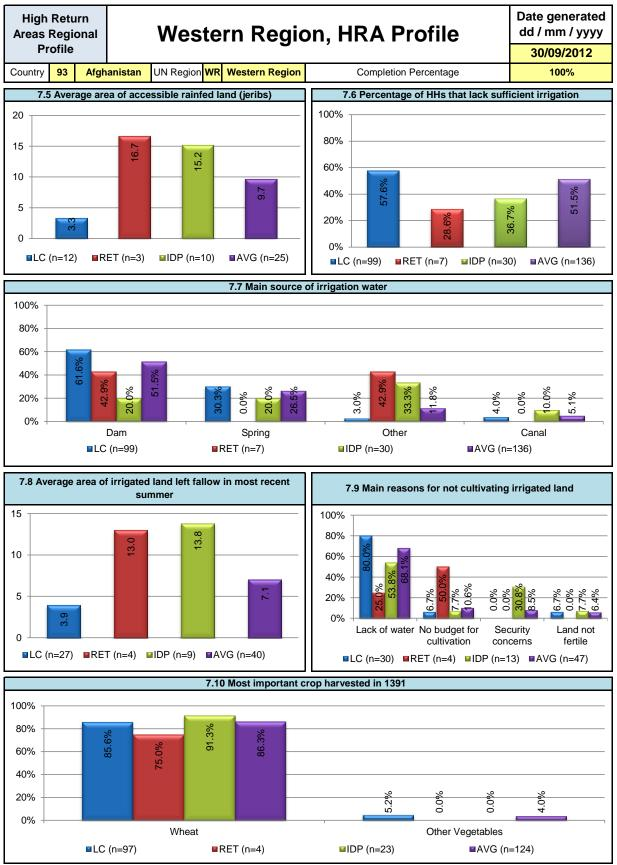
**Agriculture**: Of surveyed households, 5.7% of IDP households, 39.4% of local community households and 1.7% of returnee households have access to agricultural land. In 1391, on average, 5.7 jeribs of land were cultivated by IDP households and 3.8 jeribs were cultivated by local community and 1.3 jeribs of land were cultivated by returnee households, respectively. Wheat was the most important crop for 85.6% of local community households, 75.0% of returnee households and 91.3% of IDP households, while other vegetables were also important among all three household types. Proportionally more local community households (13.9%) households have access to garden plot compared to returnee (0.0%) and IDP households (0.6%).

**Livestock**: Some form of livestock is owned by 16.6% of IDP households, 45.8% of local community households and 16.5% of returnee households. Among households that do, 37.5% of IDP households, 27.0% of local community households and 62.7% of returnee households own goats. A further 26.9% of returnee households, 35.7% of local community and 43.2% of IDP households own sheep. Proportionally, more local community households (66.1%) own cows compared to 10.2% of IDP households and 9.0% of returnee households. A further 30.4% of local community households, 19.4% of returnee households and 26.1% of IDP households own chickens.





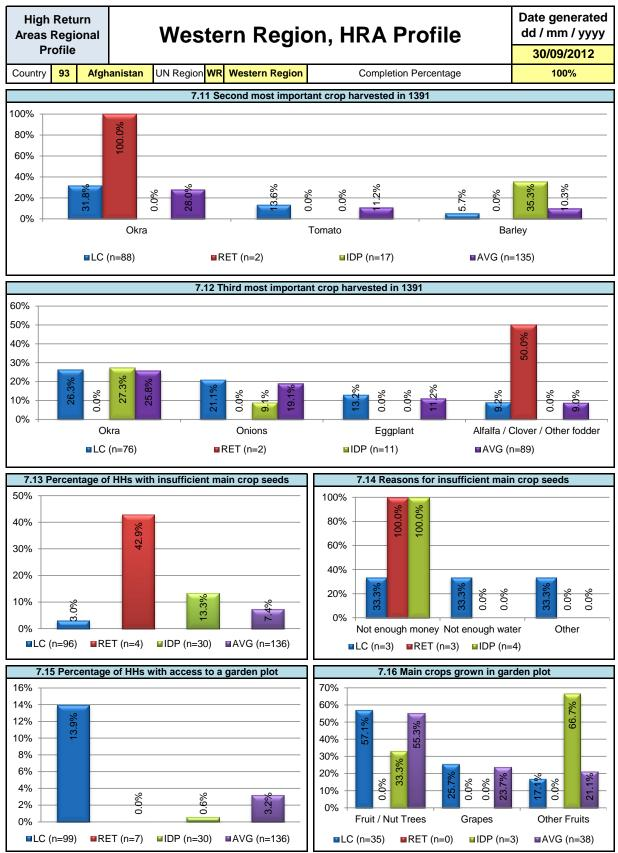






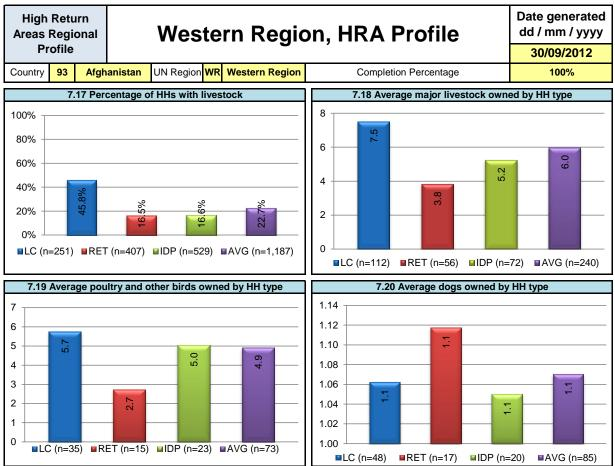
















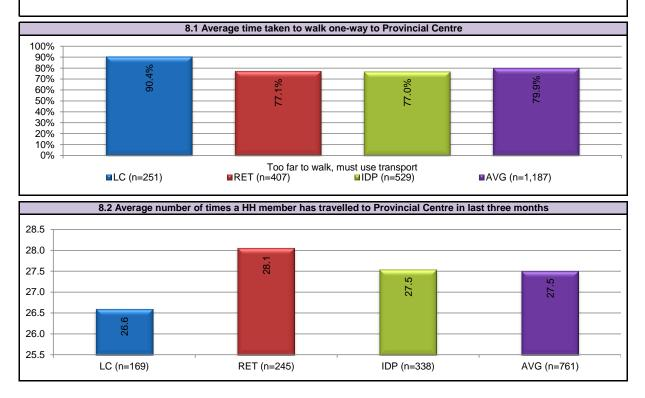
High Return Areas Regional Profile Country 93 Afg				Date generated dd / mm / yyyy 30/09/2012							
Country	93	Afgh	anistan	UN Region <mark>W</mark>	Completion Percentage	100%					
	8. ACCESS TO SERVICES PROFILE										

Most of all three household types stated that the Provincial Centre is too far to walk to. In the last three months, the main reasons for travelling to the Provincial Centre for both IDP and returnee households were to purchase goods or services or to work while for local community households, the main reasons for travelling to the Provincial Centre is to work or to go to hospital. Moreover, approximately two-fifths of returnee and IDP households stated that the nearest police station is less than 15 minutes away while for three-fifths (60.6%) police is 15-60 minutes away.

Over two-thirds of local community households stated that public health Centre is less than 15 minutes away while for one-third (34.9%) of returnee households and two-fifths (38.9%) of IDP households, it is 15-60 minutes away. For the vast majority in all three community groups, the nearest private health clinic is either too far to walk to or 15-60 minutes away. The nearest hospital is too far to walk to for all three household types.

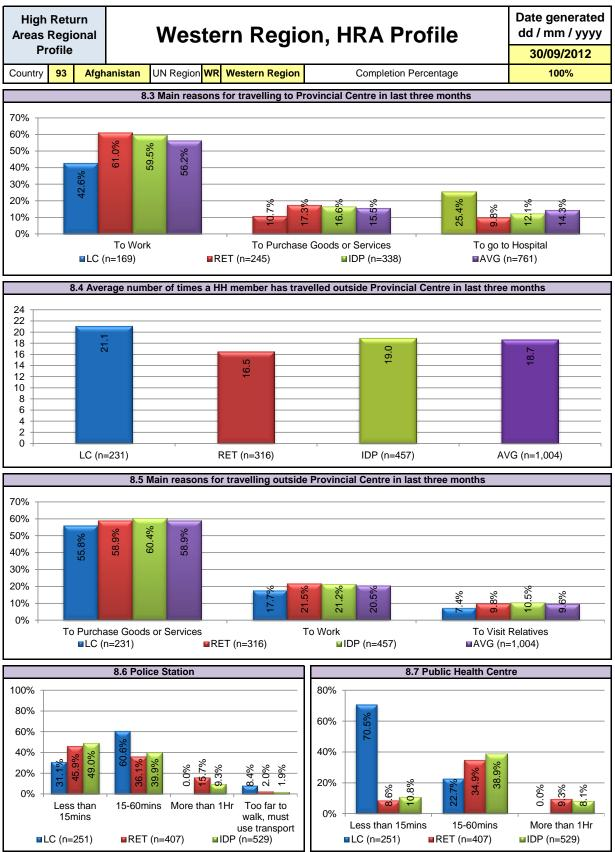
Approximately two-third (67.7%) of local community and two-fifths (45.9%) of returnee households and twoquarters (50.3%) of IDP households stated their employment area is less than 15 minutes away. Over threequarters of local community, over two-quarters (56.4%) of returnee households and two-thirds (66.0%) of IDP households stated that their access to transport is less than 15 minutes away.

For returnee and IDP household, the nearest primary, secondary and high schools for both boys and girls are located 15-60 minutes away on foot while for local community households, the nearest primary, secondary and high schools for both boys and girls are located less than 15 minutes away.



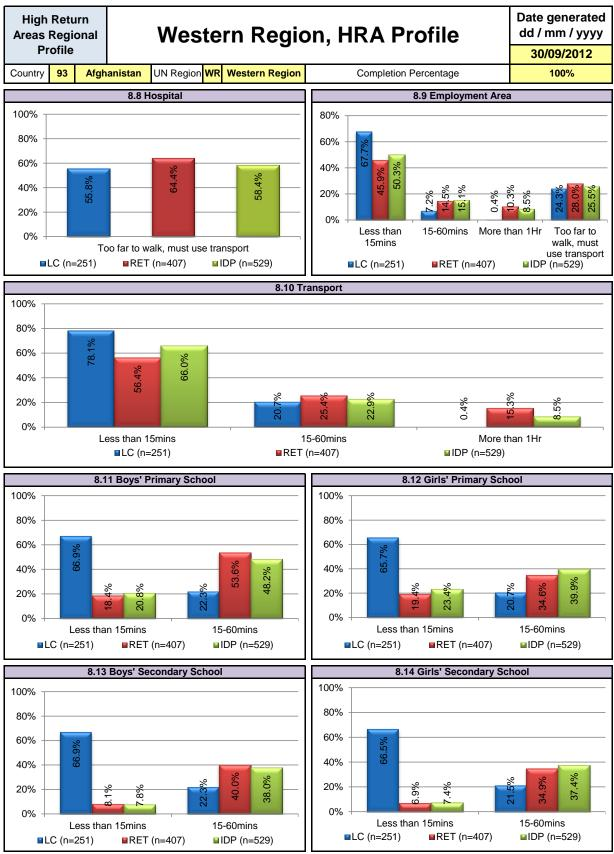






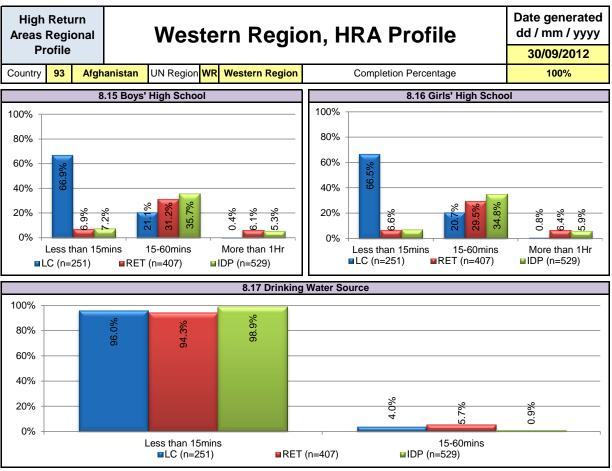


















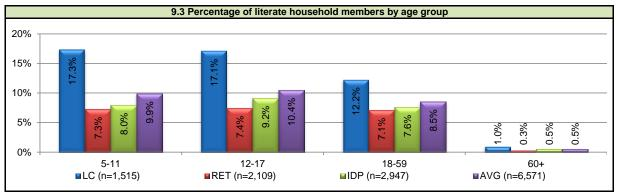
High Ret Areas Reg Profile	ional		Date generated dd / mm / yyyy 30/09/2012			
Country 93	Country 93 Afghanistan			Western Region	Completion Percentage	100%
		-		9. EDUCATI	ON PROFILE	

Among those aged five years and over, 47.6% of the local community, 22.1% of returnees and 25.3% of IDPs reported to be literate. Of these, 51.8% of local community males, 29.5% of returnee males and 35.2% of IDP males reported to be literate. Similarly, 43.4% of local community females, 14.3% of returnee females and 14.6% of IDP females reported to be literate.

Among adults aged eighteen years and over, 90.3% of local community males, 94.4% of returnee males and 95.6% of IDP males did not achieve any school grade. Similarly, 97.7% of local community females, 99.5% of returnee females and 99.3% of IDP females had not achieved any school grade.

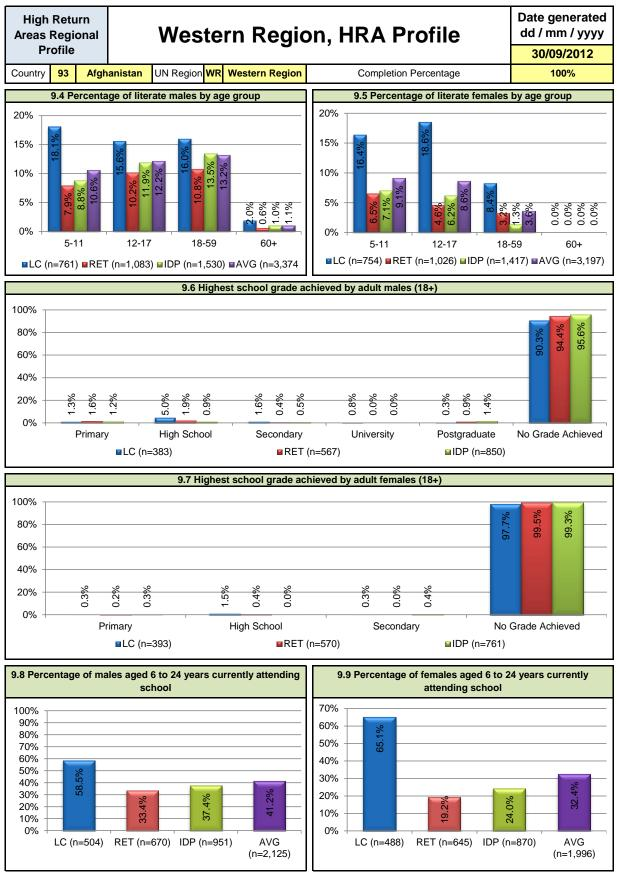
Among males aged 6 to 24 years, 58.5% of local community males, 33.4% of returnee males and 37.4% of IDPs males reported to be currently attending school. Among females aged 6 to 24 years, 65.1% of local community females, 19.2% of returnees and 24.0% of IDP females reported to be currently attending school. The main reason for not attending school given by those aged 6 to 24 years across all three groups was because the family did not permit them to. Proportionally more local community members (24.1%) those aged 6 to 24 years didn't go to school because of marriage compared to returnee (11.7%) and IDP (10.7%). Also 19.1% of local community, 10.4% of returnee and 12.4% of IDP members aged 6 to 24 years didn't attend school because child needed to work to help family.

9.1	Male litera	cy rate with	in each age	e group by	/ househo	old type	9.2 Female literacy rate within each age group by household type							
	Male		Age Gr	oup		Total		Female		Age Gr	oup		Total	
	Male	5-11	12-17	18-59	60+	TOLAI		remale	5-11	12-17	18-59	60+	TOLAI	
	Total	204	175	337	45	761		Total	195	167	352	40	754	
С	Yes	138	119	122	15	394	С	Yes	124	140	63	-	327	
	%	67.6%	68.0%	36.2%	33.3%	51.8%		%	63.6%	83.8%	17.9%	0.0%	43.4%	
	Total	297	221	497	68	1,083		Total	281	176	523	46	1,026	
REI	Yes	86	110	117	6	319	Ē	Yes	67	47	33	-	147	
Ľ.	%	29.0%	49.8%	23.5%	8.8%	29.5%	Ľ.	%	23.8%	26.7%	6.3%	0.0%	14.3%	
	Total	367	314	736	113	1,530		Total	407	252	695	63	1,417	
IDP	Yes	135	182	206	15	538	Р	Yes	100	88	19	-	207	
-	%	36.8%	58.0%	28.0%	13.3%	35.2%	_	%	24.6%	34.9%	2.7%	0.0%	14.6%	
	Total	868	710	1,570	226	3,374		Total	883	595	1,570	149	3,197	
ALL	Yes	359	411	445	36	1,251	ALL	Yes	291	275	115	-	681	
1	%	41.4%	57.9%	28.3%	15.9%	37.1%	4	%	33.0%	46.2%	7.3%	0.0%	21.3%	



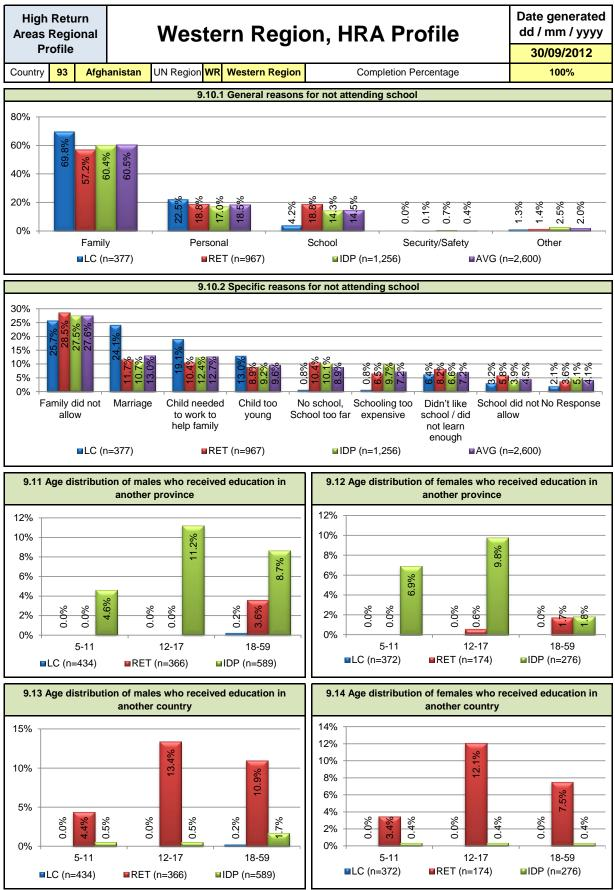












### **UN**OPS



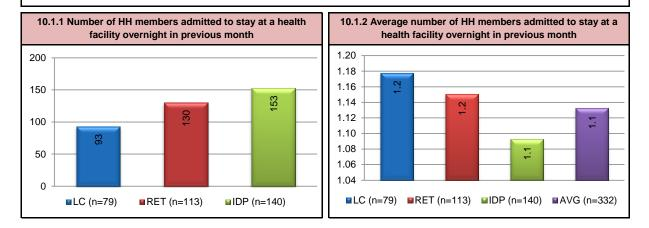


High Areas Pr				Date generated dd / mm / yyyy 30/09/2012						
Country	93	3 Afghanistan		UN Region	WR	Western Region	Completion Percentage	100%		
10. HEALTH PROFILE										

30.7% of local community households, 27.8% of returnee households and 26.5% of IDP households had between one and two household members admitted to a health facility as an inpatient over the course of the previous month. Two-quarters (49.4%) of local community, two-thirds (63.5%) of returnee and over twoquarters (52.5%) of IDP households also had at least one member receive care from a health provider, a pharmacy or traditional healer without having to stay overnight. The private health facility was visited most by all three household groups, followed by the Regional Hospital and the comprehensive health facility. The most common reasons for seeking medical treatment by local community households were digestive problems (28.0%), respiration problems (14.0%), infectious problems (11.4%) and cardiovascular problems (5.9%). Similarly, for returnee households the most common reasons were digestive diseases (23.7%), infectious problems (18.3%), and treatment of respiratory problems (15.0%). Among IDP households, the main reasons for seeking medical treatment were digestive diseases (26.9%), respiratory problems (17.2%), and infectious problems (16.0%).

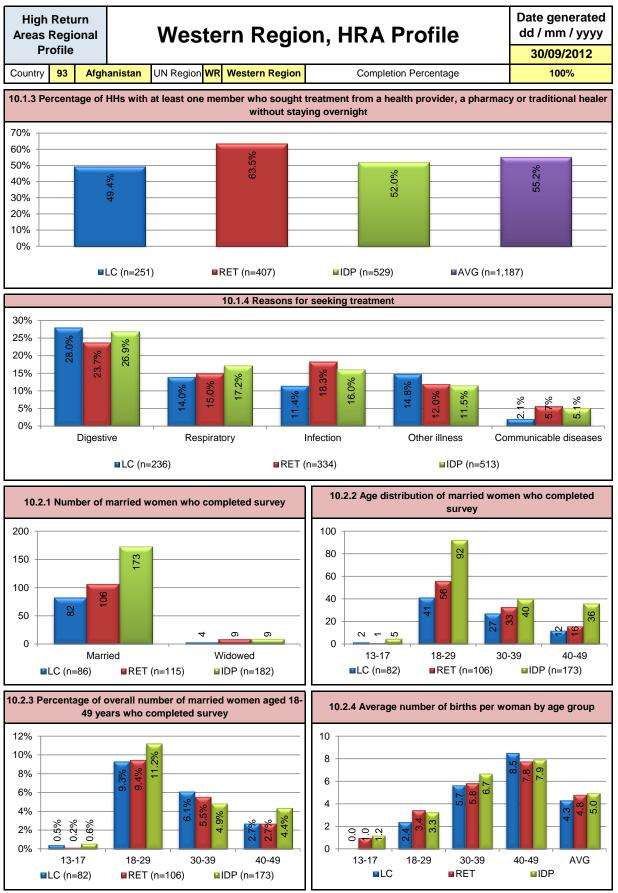
Of the 1,856 females aged 13-49 years that were included in the survey, a total of 361 were reported to be married among local community households (n=82), returnee households (n=106) and IDP households (n=173). Based on this data, the average number of births stands at 4.3 for local community females, 4.8 for returnee females and 5.0 for IDP females. Correspondingly, the average number of infant/child deaths is 0.7 for local community females, 0.7 for returnee females and 0.9 for IDP females. Of the 343 females aged 13-49 years that have given birth, 72.0% of local community females, 62.1% of returnee and 50.3% of IDP females received antenatal care during their last pregnancy with an average of 4.1 antenatal care visits per mother, and 41.2% had the assistance of a midwife during delivery.

With regard to children under the age of five, 61.6% of local community children, 43.9% of returnee children and 32.6% of IDP children have been registered with the civil authorities. Over the course of the previous month, 20.9% of local community under-fives, 20.1% of returnee under-fives and 15.7% of IDP under-fives have received a Vitamin A capsule, and (13%-16%) of children across all three groups have suffered from diarrhea. Proportionally more returnee (11.1%) children have a persistent cough compared to local community (3.5%) and IDP children (4.5%).





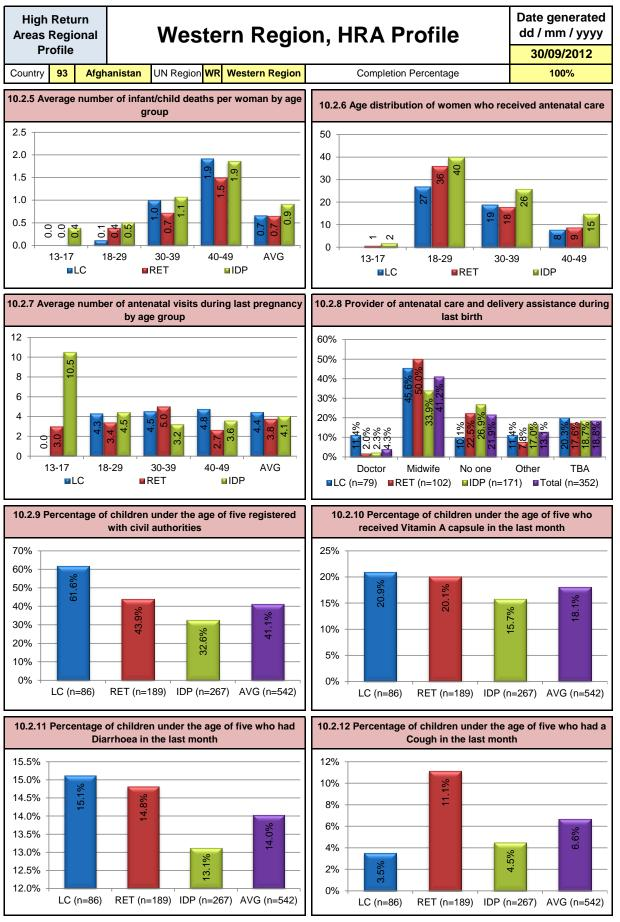
















Areas I	Retur Regio ofile		Western Region, HRA Profile							
Country	93	Afghanistan	UN Region WR	Western Region	n (	Completion Per	centage	100	100%	
		10.2.13 Per	centage of childr	en under the age	e of five who l	nad Rapid Brea	ths in the last m	onth		
4.0% 3.5% 3.0% 2.5% 2.0% 1.5% 1.0% 0.5% 0.0%		1.2%		3.7%		1.5%		2.2%		
0.0 /0		LC (n=86)		RET (n=189)	I.	IDP (n=267)	l	AVG (n=542)		





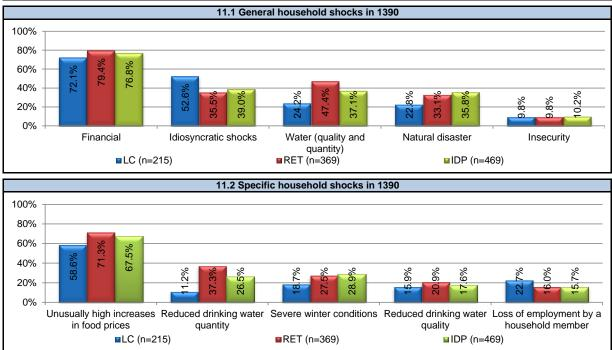


High Return Areas Regiona Profile		Western Region, HRA Profile							
Country 93 Af	ghanistan	UN Region <mark>WR</mark>	Western Region	Completion Percentage	100%				
11. HOUSEHOLD SHOCKS AND COPING STRATEGIES									

Approximately three-fifths (58.6%) of local community households were affected by unusually high increase in food prices. A further, 11.2% of local community were affected by reduced drinking water quantity, one-fifths (11.2%) by severe winter conditions, 15.9% by reduced drinking water quality and one-quarter (22.7%) by loss of employment by a household member. Over three-fifths (61.4%) of local community households responded to shocks by decreasing expenditures. A further, 35.1% of local community households took loans, over one-fifth (21.9%) received help from others in the community, one-quarter (23.1%) reduced quality of diet and 14.7% reduced quantity of diet.

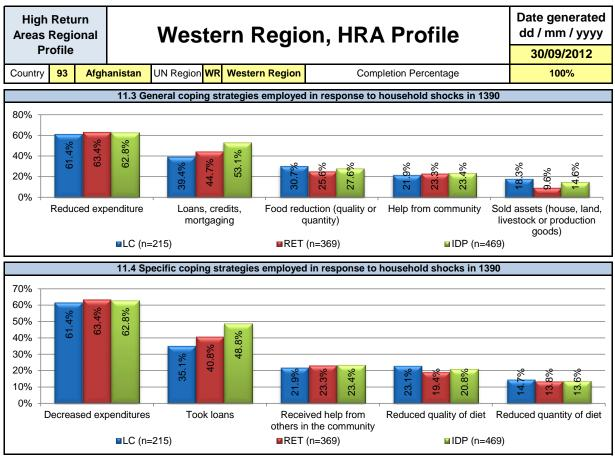
71.3% of returnee households were affected by unusually high increase in food prices. A further, over onethird (37.3%) of returnee were affected by reduced drinking water quantity, one-quarter (27.5) by severe winter conditions, one-fifth (20.9%) by reduced drinking water quality and (16.0%) by loss of employment by a household member. Over three-fifths (63.4%) of returnee households responded to shocks by decreasing expenditures. A further, two-fifths (40.8%) of returnee households took loans, over one-fifth (23.3%) received help from others in the community, one-fifth (19.4%) reduced quality of diet and 13.8% reduced quantity of diet.

67.5% of IDP households were affected by unusually high increase in food prices. A further, over one-quarter (26.5%) of IDP were affected by reduced drinking water quantity, one-quarter (28.9) by severe winter conditions, 17.6% by reduced drinking water quality and 15.7% by loss of employment by a household member. Over three-fifths (62.8%) of IDP households responded to shocks by decreasing expenditures. A further, two-quarters (48.8%) of IDP households took loans, over one-fifth (23.4%) received help from others in the community, one-fifth (20.8%) reduced quality of diet and 13.6% reduced quantity of diet.













High Areas I Pr				Date generated dd / mm / yyyy 30/09/2012						
Country	Country 93 Afghanistan		anistan	UN Region	WR	Western Region	Completion Percentage	100%		
	12. PROTECTION PROFILE									

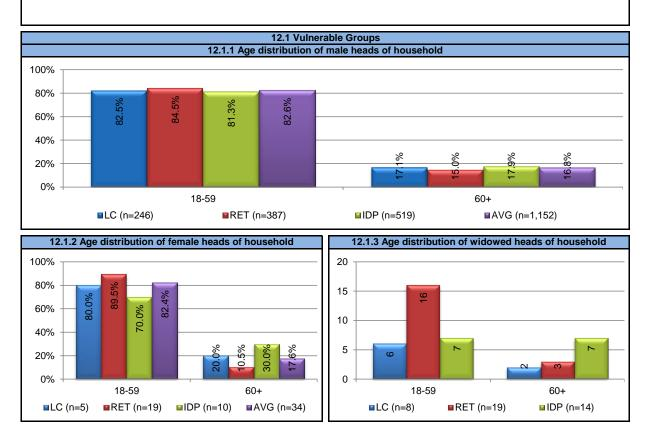
Of the 1,186 households surveyed, 82.6% had an adult male aged 18-59 years as head of household. The head of household of one local community households, two returnee households and four IDP households were a male aged 12-17 years. Moreover, four local community households, 17 returnee households and seven IDP households have an adult female aged 18-59 years as head of household. A total of 199 households had an elderly (aged 60+) head of household of whom 3.1% were female. Eight local community households, 19 returnee households and 14 IDP households were headed by a widow or widower.

Six local community females; 11 returnee females; two IDP males and 14 IDP females aged 14-17 years were reported to be married. Among married adults, a total of 71 local community females, 87 returnee and 132 IDP females reported to have been under-18 years of age at the time of marriage.

13.4% of local community households, 7.5% of returnee households and 9.2% of IDP households contained more than one wife.

The survey found 389 people living with a disability of which 53.2% were male. The most common disabilities were reported to be either physical (29.0%) or sensory (12.1%) in nature. 69.9% of disabled local community, 55.7% of disabled returnees and 55.5% of disabled IDPs were adults aged 18-59 years. In the range of 13% of disabled people in all three household groups were aged 60 years and over.

Of the 1,508 females aged 6-17 years, 25.5% of IDP females, 10.7% of local community females and 28.7% of returnee females are currently not attending school.











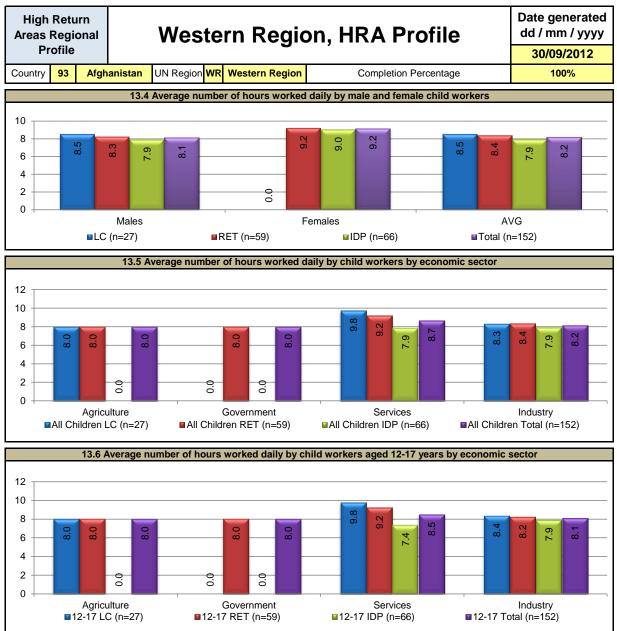


High Return Areas Regior Profile		We	ster	'n R	egio	on, I	HRA	N Pro	ofile	<b>)</b>	dd	e gene / mm / <mark>0/09/2</mark> 0	уууу
Country 93	Afghanistan	UN Regi	ion <mark>WR</mark>	Western	Region		Comp	oletion Pe	rcentage	9		100%	,
				1	3. CHIL		JR						
Summary													
Among house 5-11 years and and 56 childre 12-17 years ar	d 25 childrer n aged 12-1	n aged 17 years	12-17 y	ears a	nong le	ocal co	mmuni	ty hous	eholds,	, 3 child	ren ag	ed 5-11	l years
Child workers per day with 7 belonging to re returnee child families work a self-employed Vast majority	7.8% of ther eturnee hous workers rep an average o of children c	m were seholds ported of 7.9 h of all ho	reporte s were i to be c nours po ousehol	ed to be reported day lab er day a d types	e day la d to be ourers and 69 were	aboure workin and 22 .7% we engage	rs and g an av 2.1% w are repo	18.5% verage vere sel prted to dustry s	were s of 8.4 l f-emple be day	elf-emp hours p oyed. C / labour	loyed. er day Child wo rers and	Child w with 72 orkers d 24.2%	vorkers 2.9% o of IDF % were
sector for child									0r				
			13.1 DISt	ribution	of child	workers	by age a	and gend	er				
100% 50%	0.0%	2.0%	0.0%	5.1%	0.0% 2.0%		92.6%	84.7% 95.5%	90.8%		0.0%	3.0%	5.3%
0%	Male 5-11 ■LC (n=27)		■RE	Female ET (n=59)			M ∎IDP (n=	ale 12-17 =66)	,	AVG	Female i (n=152)	e 12-17	
		13.	2 Distrib	oution of	male ch	ild work	ers by ag	ge and se	ector				
Male Children	Age Group	Day La Number	abourer %	Salaried	Worker %		nployed		usiness	Unpaid	Family %	Tc Number	otal %
	5-11	2	% 100.0%	Number 0	0.0%	Number 0	% 0.0%	Number 0	% 0.0%	Number 0	0.0%	2	% 100.0
LC (n=27)	12-17	19	76.0%	1	4.0%	5	20.0%	0	0.0%	0	0.0%	25	100.0%
	Total Children		77.8%	1	3.7%	5	18.5%	0	0.0%	0	0.0%	27	100.0%
	5-11	0	0.0%	0	0.0%	0	0.0%	0	0.0%	0	0.0%	0	0.0%
RET (n=59)	12-17 Total Children	41 <b>41</b>	73.2% 69.5%	2 2	3.6% 3.4%	6 6	10.7% 10.2%	1 1	1.8% 1.7%	0	0.0%	50 50	89.3% 84.7%
	5-11	0	0.0%	0	0.0%	1	100.0%		0.0%	0	0.0%	1	100.0%
IDP (n=66)	12-17	46	70.8%	4	6.2%	13	20.0%	0	0.0%	0	0.0%	63	96.9%
	Total Children	46	69.7%	4	6.1%	14	21.2%	0	0.0%	0	0.0%	64	97.0%
	5-11	2	33.3%	0	0.0%	1	16.7%	0	0.0%	0	0.0%	3	50.0%
AVG (n=152)	12-17 Total Children	106 108	72.6% 71.1%	7	4.8%	24 25	16.4% 16.4%	1	0.7% 0.7%	0	0.0%	138 141	94.5% 92.8%
	Total Official					•				0	0.070	171	52.070
		1						ige and s		Linneid	Family	. т.	tel
Female Children	Age Group	Day La Number	abourer %	Salaried Number	worker %	Self-En Number	nployed %	Own Br Number	usiness %	Unpaid Number	Family %	Number	otal %
Female Children	5-11		0.0%		0.0%		0.0%		0.0%		0.0%		0.0%
		0	0.0%	0	0.0%	0	0.0%	0	0.0%	0	0.0%	0	0.0%
	12-17	Ŭ,	0.00/		0.0%	0	0.0%	0	0.0%	0	0.0%	0	0.0%
	12-17 Total Children		0.0%	0	0.070			-	0.00/	0	0.00/	3	100.0%
LC (n=27)	Total Children 5-11	<b>0</b>	0.0%	0	0.0%	3	100.0%		0.0%	0	0.0%		
LC (n=27)	Total Children 5-11 12-17	0 0 2	0.0% 3.6%	0	0.0% 0.0%	4	7.1%	0	0.0%	0	0.0%	6	10.7%
LC (n=27)	Total Children 5-11 12-17 Total Children	0 2 2	0.0% 3.6% 3.4%	0 0 <b>0</b>	0.0% 0.0% 0.0%	4 7	7.1% 11.9%	0 0	0.0% 0.0%	0 0	0.0% 0.0%	6 9	15.3%
LC (n=27) RET (n=59)	Total Children 5-11 12-17 Total Children 5-11	0 2 2 0	0.0% 3.6% 3.4% 0.0%	0 0 0	0.0% 0.0% 0.0%	4 7 0	7.1% 11.9% 0.0%	0 0 0	0.0% 0.0% 0.0%	0 0 0	0.0% 0.0% 0.0%	6 9 0	15.3% 0.0%
LC (n=27) RET (n=59)	Total Children   5-11   12-17   Total Children   5-11   12-17	0 2 2 0 0	0.0% 3.6% 3.4% 0.0% 0.0%	0 0 0 0	0.0% 0.0% 0.0% 0.0%	4 7 0 2	7.1% 11.9% 0.0% 3.1%	0 0 0	0.0% 0.0% 0.0%	0 0 0	0.0% 0.0% 0.0%	6 9 0 2	15.3% 0.0% 3.1%
LC (n=27) RET (n=59)	Total Children 5-11 12-17 Total Children 5-11 12-17 Total Children	0 2 2 0 0 0	0.0% 3.6% 3.4% 0.0% 0.0%	0 0 0 0 0 0	0.0% 0.0% 0.0% 0.0% 0.0%	4 7 0 2 2 2	7.1% 11.9% 0.0% 3.1% 3.0%	0 0 0 0	0.0% 0.0% 0.0% 0.0%	0 0 0 0	0.0% 0.0% 0.0% 0.0%	6 9 0 2 2	15.3% 0.0% 3.1% 3.0%
	Total Children   5-11   12-17   Total Children   5-11   12-17	0 2 2 0 0	0.0% 3.6% 3.4% 0.0% 0.0%	0 0 0 0	0.0% 0.0% 0.0% 0.0%	4 7 0 2	7.1% 11.9% 0.0% 3.1%	0 0 0	0.0% 0.0% 0.0%	0 0 0	0.0% 0.0% 0.0%	6 9 0 2	15.3% 0.0% 3.1%













High Retu Areas Regio			Weste	rn Regio	on, HRA	Profile	Date generated dd / mm / yyyy				
Profile					•		30/09/2012				
Country 93	Afgh	anistan	UN Region <mark>WR</mark>	Western Region	Compl	etion Percentage	100%				
				14. SAFETY A	ND SECURITY						
households, households 2 types feel "ve of IDP house With regard t households " community h personal safe fear for their 10.8% of IDF personal safe households.	58.79 (31.49 24.5% ery se holds to safe some ousel ety ar perse house to safe aty ar	% of re %) have 5 and lo cure". A feel "ve ety, 51.0 times" f holds, 3 nd secu onal sa seholds nd secu	turnee house answered "r ocal communi further, 0.4% ery insecure". 0% of local co fear for their p 1.9% of retur rity or that of fety and secu . Also, propor urity or that of	holds and 67. not secure, not ty households of local comm mmunity house bersonal safety mee household family. Proporti rity or that of f tionally less loc f family compa	3% of IDP ho is insecure" or (15.2%). Appro- unity household cholds, 44.5% of and security of and security of s and 37.2% onally less loc amily compare cal community red to 6.4% o	r secure" by 80.1% o useholds. Proportiona "moderately insecure" oximately 5% of all the ds, 5.7% of returnee ho of returnee households or that of family. A furth of IDP households "ne al community househo ed to 12.0% of returne households (0.4%) "M f returnee households	lly, more returnee compared to IDP e three household busehold and 3.2% and 42.2% of IDP her, 41.4% of local ever" fear for their lds (6.4%) "rarely" e households and ostly" fear for their and 8.1% of IDP				
IDP househo returnee hou the police. Pl community he	On the subject of policing, 75.3% of local community households, 64.6% of returnee households and 65.4% of IDP households are "moderately satisfied" with the police. 19.1% of local community households, 24.3% of returnee households and 30.3% of IDP households are either "not satisfied" or "moderately dissatisfied" with the police. Proportionally more returnee households (7.6%) are "very dissatisfied" compared to 0.4% of local community households and 1.7% of IDP households.										
-			14.1	Views on security	situation in the o	listrict					
0%	% %?? %?? Very se		Moderately =251)		cure, not insecure (n=407)	Moderately insecure IDP (n=529)	%4.0 %2.6 3.2%				
		1	4.2 Frequency o	of fear for persona	I safety and secu	ity or that of family					
100% 80% 60% 40% 20% 0%	Nev	37	51.0%	mes	%0 7 Rarely	Nostly	%8:0 Often				
		■LC (n	=251)	RET	(n=407)	∎IDP (n=529)					





High Return Areas Regional Profile				Date generated dd / mm / yyyy 30/09/2012						
Country	93	Afah	anistan		eaion	WR	Western Regio		Completion Percentage	100%
country	00	, agn	amotan	UNIX	ogion		in the second region			.3070
						14.	3 Satisfaction	with police in th	ne district	
80% 60% 40% 20% 0%	eA	%+.e	ం ల sfied ∎LC (r		22.3%	%9' <del>1</del> 9%	atisfied	Not satisfied ET (n=407)	Moderately dissatisfied	Very dissatisfied

