Activity Mapping

(as of 15 September 2018)

Key figures

15,334 Activities



Partner breakdown

International partners

National partners

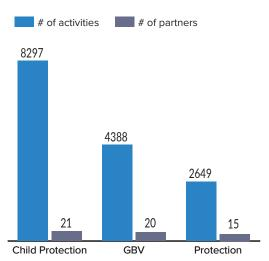
Activity breakdown

13,310

(with secured funding)

Completed activities

of activities and partners per sub-sector



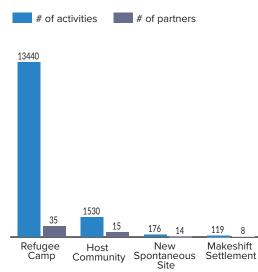
Breakdown of beneficiaries

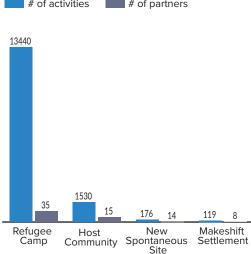
36%

Girls

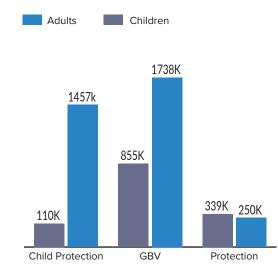
7%

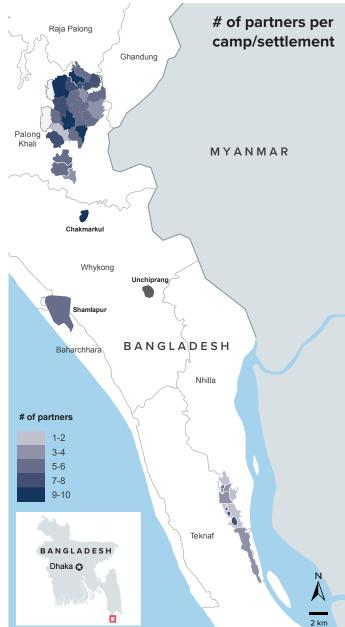
of activities and partners per site





Age of beneficiaries per sub-sector





20%

Boys

37%

Women