

Activity Mapping

(as of 30 September 2018)

Key figures







Partner breakdown

International partners

National partners

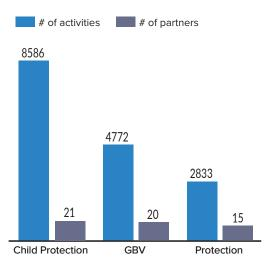
Activity breakdown

14,002

(with secured funding)

766 Completed activities

of activities and partners per sub-sector



Breakdown of beneficiaries

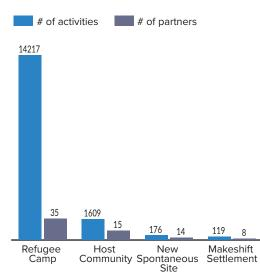
37%

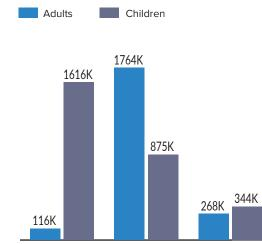
Girls

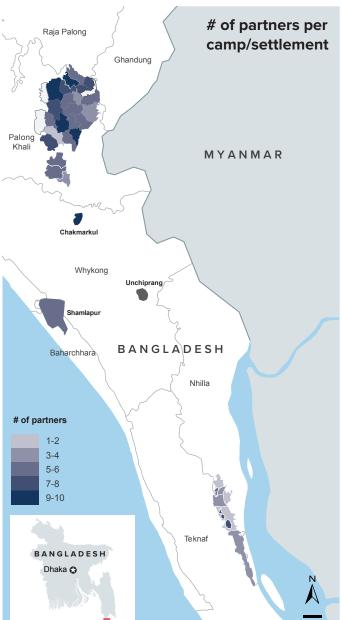
6%

Men

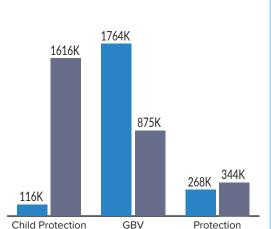
of activities and partners per site











20%

Boys

37%

Women