



Settlement Fact Sheet: Lobule | June 2018

#### **West Nile Region** Koboko District



#### Lobule

Total refugee population: 4,623 registered refugees

With **236,900** nationals and **4,623** in Lobule account for 2% of the district

Settlement first established: 2013

## Registered refugee population\*1

Female Age Male **296** 0-4 **278 695** 5-11 **691 553** 12-17 **581 860** 18-59 **549** 75 | 60+ | 45

### Data collected through<sup>2</sup>:



beneficiary focus group







sector lead

Lobule refugee settlement was established in September 2013 and hosts over 4,600 refugees from the Democratic Republic of Congo fleeing the insurgency in their country. Refugees are settled in two zones (A and B), with each hosting four villages. Considering the recent establishment of the settlement, partners have primarily been implementing humanitarian projects in the settlement in order to respond to refugees' emergency needs.

### Gaps & Challenges<sup>3</sup>



Refugees and national reported facing difficulties regarding transportation to the health facilities, which has discouraged many from seeking treatment. FGD participants emphasised that the insufficient number of health workers in the health centres has led to long waiting lines and delays in receiving treatment.



Education services are weakened by a lack of teachers, inadequate learning facilities and furniture, an absence of feeding programs in the schools, overcrowding leading to high teacher per student ratios and a lack of teaching materials. Schools are few and located far away from the homes of refugess and nationals, which has further led to high dropout rates.



Potable water points are few and located at a long distance from the refugees' area of residence. This leads to long waiting times and congestion at the water sources as well as fighting between refugees and host communities due to the scarcity of the water. The existing boreholes were reported to be poorly maintained and breaking often with delays in their reparation. Furthermore, the water supply is irregular, with periods of up to one month without water, increasing water scarcity.



Both refugees and nationals lack in access to construction materials, which results in the construction of poor quality shelters unable to withstand winds and flooding. Poverty and the limited availability of grass and water prevents them from renovating their homes. Persons with special needs (PSNs) are particularly affected by these challenges.



Refugees highlighted the lack of access to land for cultivation, which contributed to deteriorating food security. The majority of refugees are only able to grow vegetables for subsistence farming. Moreover, if they do manage to access land for farming, refugees lack agricultural inputs and improved seeds, which has damaged their agricultural capacities.



Non-food items (NFIs) that were distributed to refugees upon arrival have become damaged or worn out, and have not been replaced. Refugees, therefore, lack items for cooking, jerry cans for water storage, bedding and sheeting for sleeping, and mosquito nets raising the number of malaria cases.

### **Strengths & Opportunities**



The arrival of refugees has led to an increase in employment opportunities for the host communities, in particular working for partners operating in the refugee settlements across the region hence improving their economic and social living standards.



The refugee presence has also led to infrastructure improvements, which has in turn also facilitated service delivery benefitting refugees and the host communities. Roads were improved both in the Kuluba sub-county and Lobule sub-county and a bridge is currently under construction to connect the Lobule sub-county and the district as whole to the base camp.

## Partner organizations









 $<sup>^*\,</sup>Refugee\,statistics\,source:\,Refugee\,Information\,Management\,System\,(RIMS)\,-\,Office\,of\,the\,Prime\,Minister\,Management\,System\,(RIMS)\,-\,Office\,of\,the\,Prime\,Minister\,Management\,System\,(RIMS)\,-\,Office\,of\,the\,Prime\,Minister\,Management\,System\,(RIMS)\,-\,Office\,of\,the\,Prime\,Minister\,Management\,System\,(RIMS)\,-\,Office\,of\,the\,Prime\,Minister\,Management\,System\,(RIMS)\,-\,Office\,of\,the\,Prime\,Minister\,Management\,System\,(RIMS)\,-\,Office\,of\,the\,Prime\,Minister\,Management\,System\,(RIMS)\,-\,Office\,of\,the\,Prime\,Minister\,Management\,System\,(RIMS)\,-\,Office\,of\,the\,Prime\,Minister\,Management\,System\,(RIMS)\,-\,Office\,$ 

<sup>2.</sup> Indicator's tandards to measure gaps were determined by global humanitarian standards, Ugandan national standards, or sector experts for each settlement. Data was from collected from 3 July - 31 August,

<sup>3.</sup> The gaps, challenges, strengths and opportunities were collected through focus group discussions with both refugees and host communities separately undertaken on 21-22 March 2018 with the host community and on 26-27 March 2018 with the refugees.





# UNHCR Uganda Refugee Response Monitoring Settlement Fact Sheet: Lobule June 2018

## **Protection**

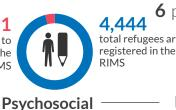


 $0^1$ 

new arrivals reported in the past three months have been biometrically registered in the RIMS

No

1,351 refugees are yet to be registered in the



4,444 total refugees are

HADS, CTEN, KDLG. 6 partners: OPM, Uganda Police, WFP/AFORD

## Sexual and gender-based violence (SGBV)

### 100%

of SGBV survivors receiving multisectoral support in the past three months

#### 0%

of SGBV survivors not receiving multisectoral support in the past three months



reproductive-age women provided with dignity kits or sanitary materials

#### 1,272

reproductive-age women not provided with dignity kits or sanitary materials

psychosocial awareness activities conducted in the past three months

refugees receiving psychosocial

#### 11

children registered to access psychosocial support

### Persons with specific needs (PSNs)




PSNs have received services for their specific

#### 556

PSNs need to receive services for their specific needs

### Child protection -

#### of child PSNs need to be provided with individual



100% of child PSNs have been

provided with individual case management

of unaccompanied or separated children have not been provided with interim or long term care



95%

of unaccompanied or separated children have been provided with interim or long term care

#### 0%


of cases in the past three months of child abuse or exploitation have not received age and gender services



100%<sup>2</sup>

of cases in the past three months of child abuse or exploitation received age and gender services

## Water, sanitation and hygiene



6 average I/p/d provided



of water needs met through water trucking

additional motorized borehole needed



motorized boreholes operational **1** partner:

Koboko District Local Government

0 additional handpumps needed



3 handpumps operational



**123** 

refugees provided with soap

4.500 refugees still needing

0 additional hygiene promoters or village health teams needed



121 active hygiene promoters or village health teams (VHTs)

1,281 additional household latrines needed



219 household latrines completed

## **Education**



### Refugees attend:

8 pre-primary schools 8

primary schools

1 secondary schools

0 adult learning programmes (ALPs)

refugees are attending school in or around the settlement, with gross enrolment rates

141

teachers are working in schools refugees attend, but more are needed to reach teacher-student ratio standards:

#### **Gross enrolment rates**

363 refugees aged 3-5

553<sup>3</sup> refugees enroled

**Pre-primary** 

19 additional teachers needed for number of students enroled 31 teachers

1,617 refugees aged 6-13

1,621<sup>4</sup>

refugees enroled

#### **Primary**

additional teachers needed for number of students enroled 94 teachers

1 partner: Koboko Local District

634 refugees aged 14-17

> **101**<sup>5</sup> refugees enroled

refugees enroled

**ALPs** 

### Secondary

needed for number of students enroled 16

additional teachers

teachers

0 teachers

#### 1. Lobule is no longer a receiving settlement.

- This data is based on figures from January to March 2018.
- 3. The gap of pre-primary enrolment could not be calculated here as children above the age of 5 are also enroled in pre-primary education.
- 4. The gap of primary enrolment could not be calculated here as children above the age of 13 are also enroled in primary education. 5. The gap of secondary enrolment could not be calculated here as children above the age of 17 are also enroled in secondary education
- For more information on this fact sheet please contact: UNHCR, ugakaimug@unhcr.org REACH, uganda@reach-initiative.org











## **UNHCR** | Uganda Refugee Response Monitoring

Settlement Fact Sheet: Lobule | June 2018

## **Food assistance**



No

metric tonnes of food were distributed during the latest distribution in the settlement

231 eligible refugees have not received 100% in-kind or Cash Based Intervention (CBI) food assistance in the latest distribution



4.421 eligible refugees have received 100% in-kind or CBI food assistance in the latest distribution

162

137,051,000 UGX<sup>6</sup> cash for food was distributed during the latest distribution for the settlement

HADS

KDLG, WFP

**1** partner: wvi

## Livelihoods and environment

594 households still need to receive improved cooking stoves and efficient energy for cooking



258 households have received improved cooking stoves and efficient energy for cooking

378 cases of livelihoods support through:

0 Cash/

Villages vouchers for savings livelihood and loan provisioning associations 0

Savings and cooperative societies

Production kits or inputs for

activities

216

**3** partners:

Productive assets or cash grants to start agricultural or improve a business

0

216 refugees have access to self-employment or facilitated businesses

263 refugees and host community members trained on agricultural

practices



No refugees received vocational training in the past three months

23,000 trees planted

## Health and nutrition

0% of refugees with HIV are not receiving ART7

100% of refugees with HIV are receiving



of refugees under the age of 18 with HIV are not receiving ART

100%

of refugees under the age of 18 with HIV are receiving ART

0 women delivered without skilled healthcare staff in the past three months



19 women delivered with skilled healthcare staff in the past three months

8 partners: AFOD, CUAMM, IDI, KDLG, UNHCR, UNICEF, WFP, WHO

Vaccinations recorded:

415 201

Measles Polio (Children aged(Children aged 15 and under) 5 and under)

Number of cases identified in the past three months:

2,037

Malaria

Acute watery diarrhoea or cholera

56

From the last FSNA:8

6%

Children suffering from global acute malnutrition

53%

Children suffering from anemia

30%

Non-pregnant women suffering from anemia

0% of children identified with severe acute malnutrition in the past three months have not been admitted into

treatment

100% of children identified with severe acute malnutrition in the past three months were admitted into

treatment

## Shelter, site, and non-food items (NFIs)

No arrivals in the past three months provided with household NFI kits



No

households in total have been provided with NFI



No

arrivals in the past three months received shelter materials and toolkits/cash



**1** partner: HADS

No **PSN** shelters have been constructed

additional PSN shelters needed

6. 1 USD = 3.738.36 UGX and 1 euro = 4.373.43 (as of 28 August 2018, source; XE.com) . Antiretroviral Therapy (ART) 8. Food Security and Nutrition Assessment (FSNA), October 2017, UNHCR

For more information on this fact sheet please contact: UNHCR, ugakaimug@unhcr.org REACH, uganda@reach-initiative.org





