Activity Mapping

(as of 28 February 2019)

Key figures

Partner breakdown

International partners

16 National partners

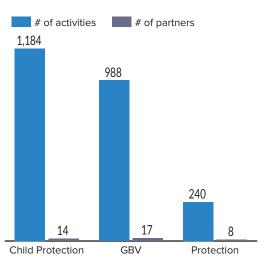
Activity breakdown

2,185

Planned activities (with secured funding)

Completed activities

of activities and partners per sub-sector



Breakdown of beneficiaries

22%

Men

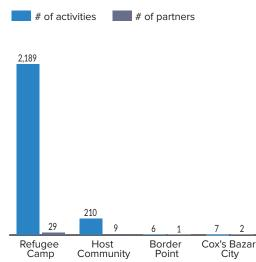
16%

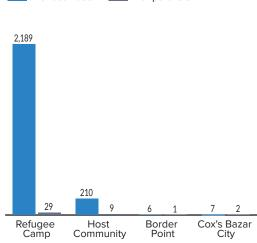
Boys

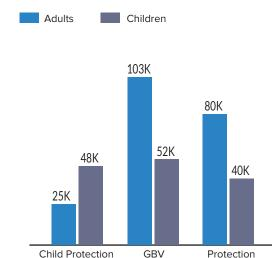
24%

Girls

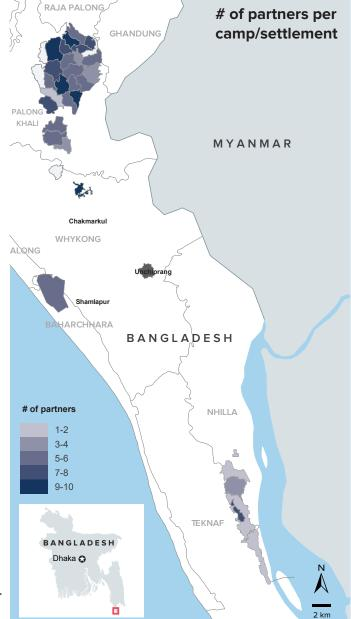
of activities and partners per site







Age of beneficiaries per sub-sector



38%

Women