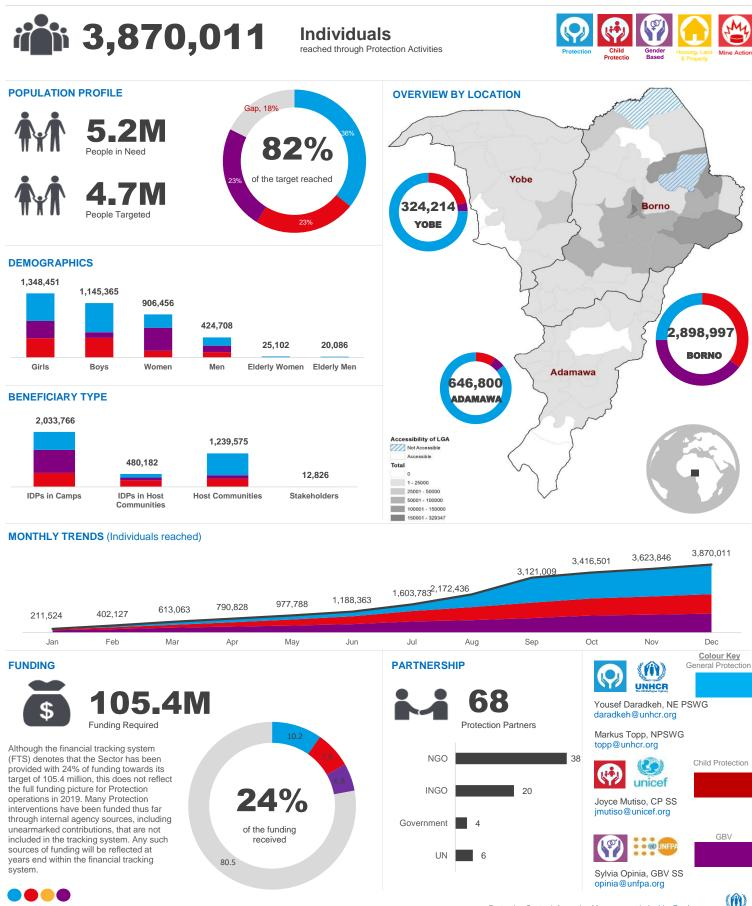


PROTECTION SECTOR DASHBOARD: NORTH-EAST NIGERIA

January - December 2019



MONTHLY REPORT | 2019

Protection Sector Information Management | nigabim@unhcr.org

Sector Secretariat | nigneps@unhcr.org

UNHCR



GENERAL PROTECTION: DASHBOARD

January - December 2019



MONTHLY TRENDS (Individuals reached) i 1,683,610 Individuals 31.714 29 760 reached through Protection Activities REACHED **OVERVIEW BY SUB-SECTOR, WORKING GROUP AND INDICATORS BENEFICIARY TYPE GENERAL PROTECTION** 806,520 665,669 Number of vulnerable IDPs, IDP returnees and refugee returnees screened, registered and monitored 1,100,000 | Target 118.646 981,354 10.8% Number of vulnerable persons provided with protection-based material assistance 133,497 (solar lanterns, hygiene kits...) 69,878 200.000 | Target 8,046 148<mark>60</mark> 185.140 7% IDPs in Camps Host Communities IDPs in Host Returnees Stakeholders Number of persons referred with follow-up on service provision conducted Communities 50,000 | Target 21,560 57% DEMOGRAPHICS Number of persons provided with legal aid and services (access to justice) 50,000 | Target 613 024 9,048 40.952 18% 579,609 Number of persons provided with access to legal documentation 277,988 500.000 | Target 175 405 183% 20.515 17.226 Girls Boys Women Men Elderly Women Elderly Men Number of persons with identified protection needs benefitting from specialized selfreliance activities 150,000 | Target **OVERVIEW BY LOCATION** 12,308 137 692 8% Number of persons provided with training on protection principles 30,000 | Target 17% 24.778 Yobe Number of persons reached with protection messaging through sensitizations and .683.42 community-based initiatives N/A | Target YOBE 459,189 8% HOUSING, LAND & PROPERTY Number of persons receiving legal advice on housing, land and property rights 50,000 | Target 2% 835 49,165 918,501 BORNO Number of housing, land and property disputes resolved (including eviction 683,42 and security of tenure cases) Adamawa 50,000 | Target ADAMAWA 13% 43,258 MINE ACTION WORKING GROUP cessibility of LGA Number of persons attending mine risk education tion Reach / 475,000 | Target 1-500 81% 386,589 88.411 Number of hazardous areas identified with level of contamination, type and location N/A | Target PARTNERS SUB-SECTOR NA WORKING GROUP a Mag Number of of identified hazardous areas cleared from the presence of explosive hazards N/A | Target 6 NA Number of ERW/ IED incidents reported N/A | Targe HI D NA unicef







reached through Child Protection Activities

Individuals

i 994,856

CHILD PROTECTION - DASHBOARD

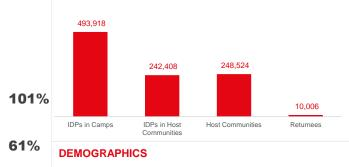


MONTHLY TRENDS (Individuals reached)

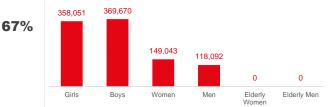


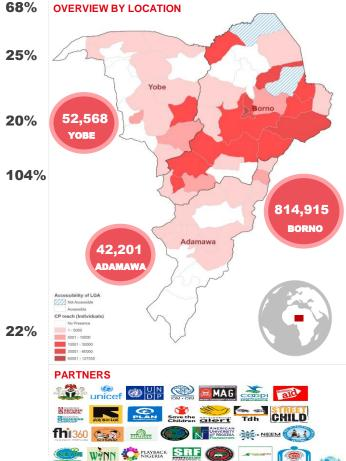
BENEFICIARY TYPE

Jan Feb Mar **OVERVIEW BY SECTOR, OBJECTIVES AND INDICATORS** REACHED 1. Conflict-affected children, adolescents and caregivers receive quality protection services, including psycho-social care, life skills and livelihoods support to enhance their resilience to cope with the protracted crisis. Number of children, adolescents and caregivers benefitting from psychosocial, mental health support services and multi-sectoral livelihood support 575,000 | Target Number of community members and caregivers of conflict affected children who benefit from child care and child protection information 250,000 | Target 97.278 Number of children, adolescents and caregivers benefiting from mine-risk education. 475,000 | Target 156,672 2. Children facing protection risks (violence, neglect, abuse and family separation) receive integrated case management and referral to specialised services. Number of children affected by protection risks (family separation, violence, neglect, abuse, etc.) benefitting from follow-up 6.000 | Target 1.923 Number of unaccompanied and separated children reunifed with their families 1.400 | Target 1.057 Number of children affected by protection risks (family separation, violence, neglect, abuse, etc.) placed in alternative care arrangements 6,000 | Target 4.778 Number of children and adolescents affected by protection risks who receive specialized support services 4.000 | Target 3. Grave violations against children are monitored and reported; and children and adolescents who have suffered from such violations, including those formerly associated with armed groups or those returning from captivity, are supported to successfully reintegrate into their communities. Number of children and adolescents suffering from grave child rights violations, including those formerly associated with armed groups or returning from captivity, who benefited from socioeconomic assistance to successfully reintegrate into their communities. 10,000 | Target 7.797



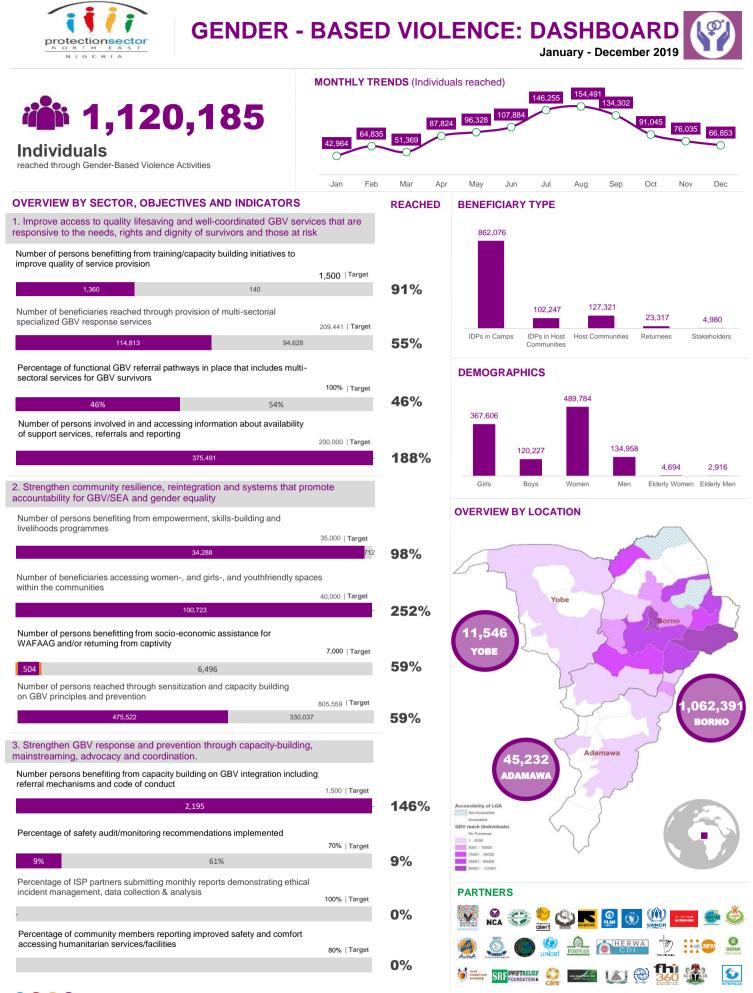
January - December 2019





MONTHLY REPORT | 2019

Child Protection Information Management | tomoyemi@unicef.org



MONTHLY REPORT | 2019