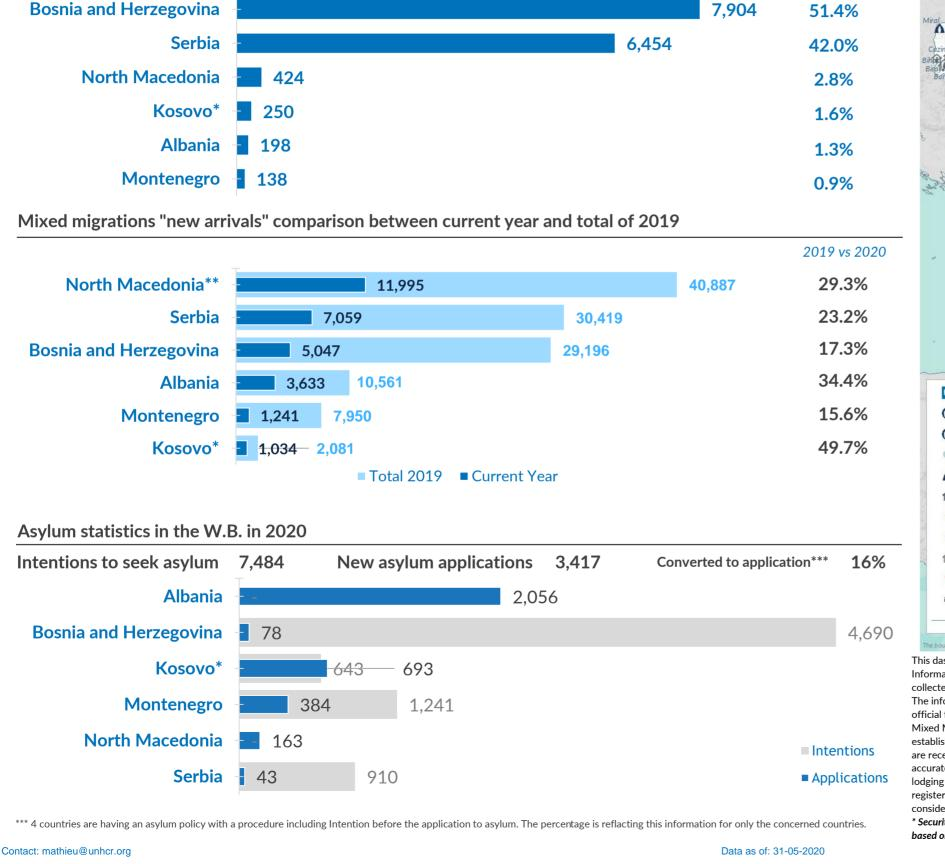
Western Balkans - Refugees, asylum-seekers and other mixed migrations

15,368



Key figures at Regional level

Asylum-seekers, refugees and other mixed migrations at the end of reporting period in each country

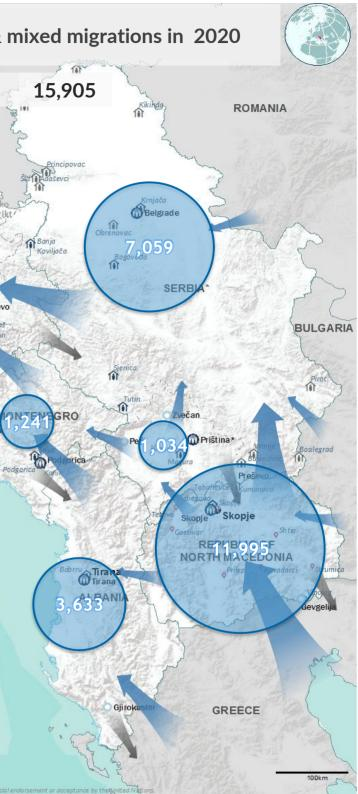
Map of UNHCR presence & mixed migrations in 2020 Estimated total of MM in 2020: 15.905 ROMANIA Regional CROATIA breakdown Belgrade Republika Srpska 7,059 **BOSNIA AND** 15-F0470VIN SER BULGARIA 6 Skopie UNHCR Regional Office Ŵ RET1B995F 0 UNHCR Country Office 0 UNHCR Chargé de Mission 633AI UNHCR Field Unit Δ Site Asylum Seeker Centre 1 Asylum Seeker Location Asylem Seeker Urban Location 1 Reception/Transit Centre GREECE Refugee Urban Location 0 National capital International Boundar This dashboard contains data and information collected by the UNHCR in Western Balkans based on several databases. Data sources include Information Management and Public Information focal points at UNHCR country offices in the region. Relevant information was also collected through Border Protection Monitoring, as well as from Asylum monthly statistics, as provided by official sources in each country.

The information presented in the dashboard can change, in line with the latest updates made available by the authorities in charge, as the official figures are released at the end of each month

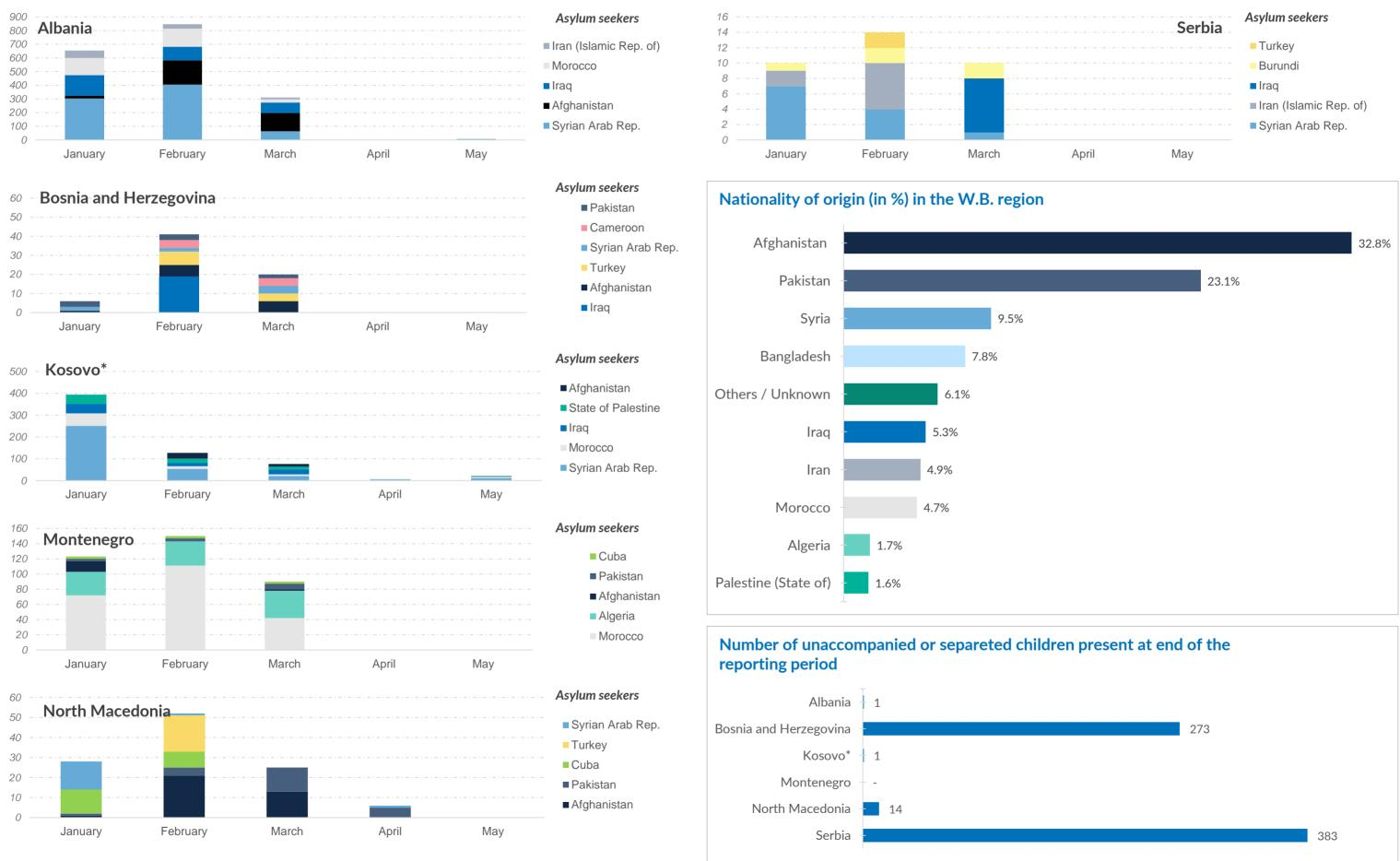
Mixed Migrations (MM) are considered as "new arrivals" or new entries of populations. However, it is not possible to add them up in order to establish how many individuals are transiting or arriving in the region. Partners gathering information for the Border Protection Monitoring are receiving information on the people on the move through direct contact/communication. UNHCR aims to collect, at regional level, accurate information, mainly from agreed and official sources. Asylum procedures in the region differ. In some countries, before formally lodging asylum claims, asylum-seekers need to express their intention to do so. In others, people in search of international protection directly register their applications. In order to compare them, if a country is not applying an intention procedure before, the applications are considered as intentions as well.

* Security Council Resolution 1244 (1999) / ** for North Macedonia, data on arrivals are not official government data, they are UNHCR estimation based on different sources and do not imply official endorsement by UNHCR.

as of end May 2020

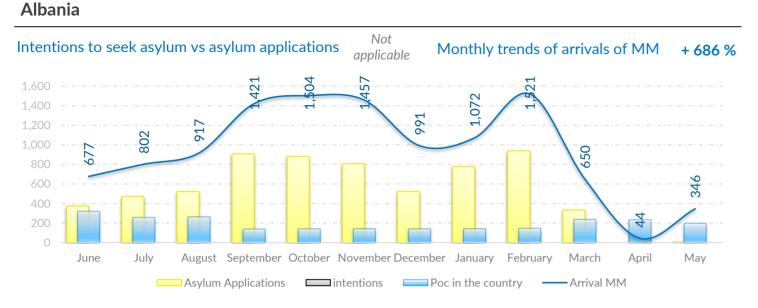


Asylum seekers, Refugees and other mixed migrations present at end of period - Demographic and nationality of origins

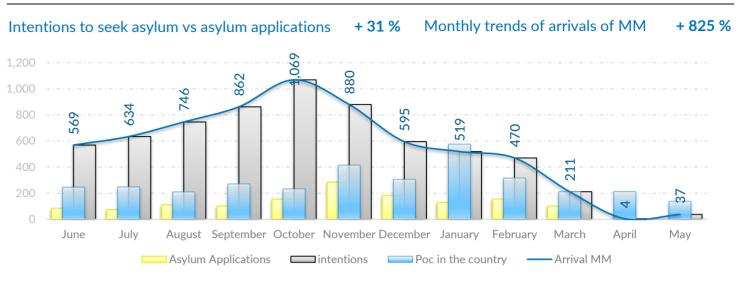


as of end May 2020

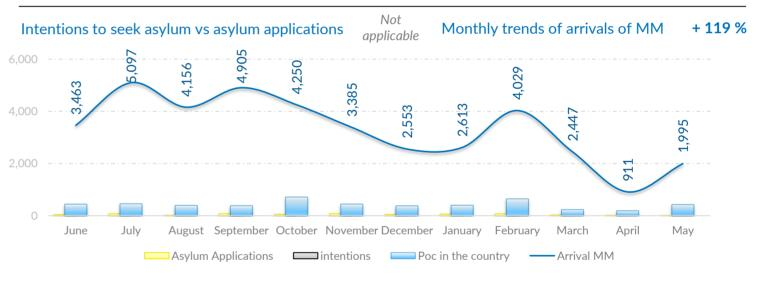
Evolution of mixed migrations & asylum applications during the last 12 months



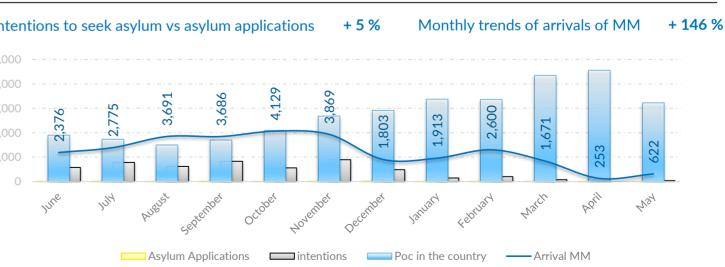
Montenegro

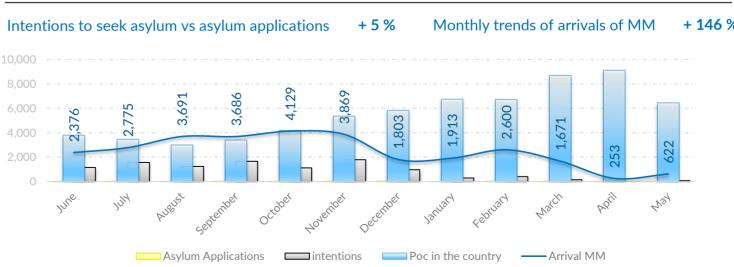


North Macedonia

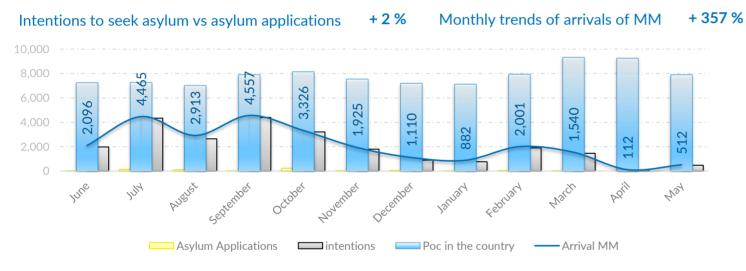


Serbia





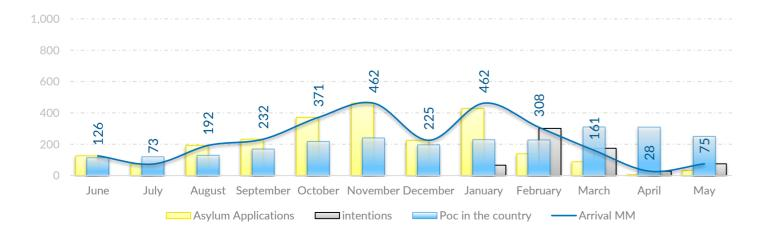
Bosnia and Herzegovina



Kosovo*

Intentions to seek asylum vs asylum applications + 108 %





* Security Council Resolution 1244 (1999)

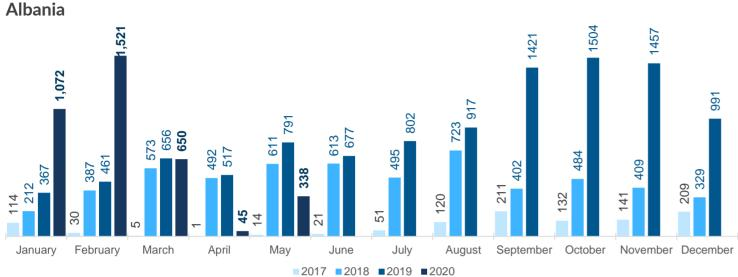
Contact: mathieu@unhcr.org

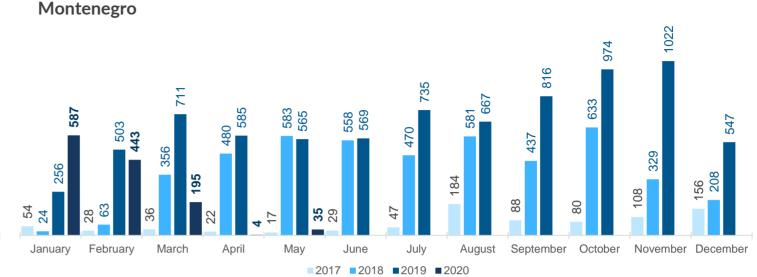
as of end May 2020



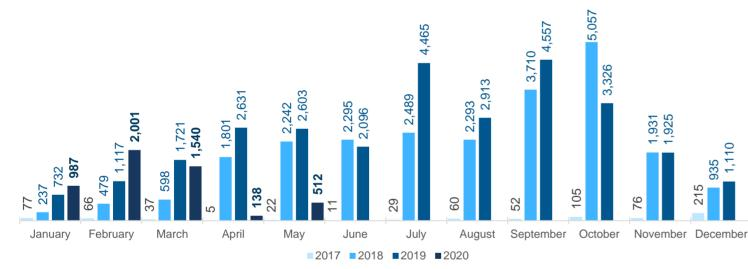


Monthly mixed migrations (new arrivals) 2017 - 2018 - 2019 - 2020

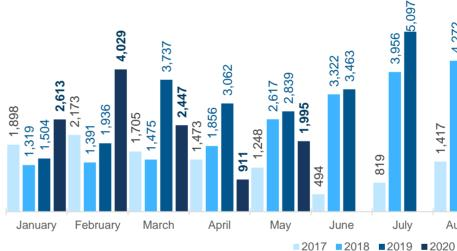




Bosnia and Herzegovina



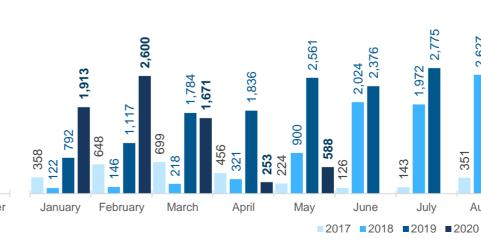
North Macedonia



Kosovo* 462 462 371 2,600 308 1,913 225 232 192 156 31 **161** 117 23 126 96 6 32 တ January February March April May July August September October November December January February June ■2017 ■2018 ■2019 ■2020

Serbia

1,110



Data from the above graphics are coming from the Information Management reports from each countries. the data sources can be various from BPM, to border police, official sources or UNHCR protection partners. * Security Council Resolution 1244 (1999)

Contact: mathieu@unhcr.org

as of end May 2020

,472 2,201 1,605 1,417 1,454 August September October November December

3.869 3,686 3,691 2,630 2,474 1,235 1,058 1031 673 647 August September October November December

4 on 4