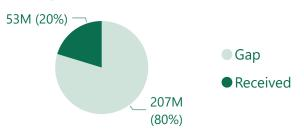
Financial Summary - 2020

as of 30 June 2020 (in USD)

Funding Overview

3RP Funding 2014 - 2019



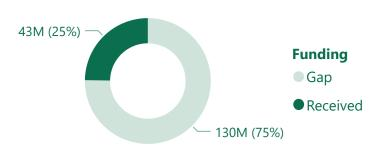


* The total does not include additional COVID-19 Financial Requirements (34M)

39% 55% 59% 58% 60% 69% 61% 45% 41% 42% 40% 31% 2014 2015 2016 2017 2018 2019 474M 426M 286M 228M 226M 265M

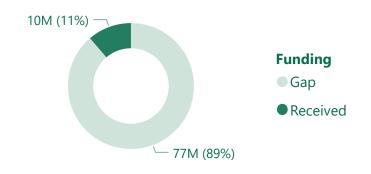
Funding by Component

Refugee Component

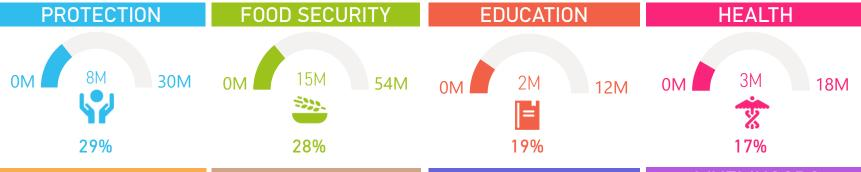


Resilience Component

● Fund Received ● Gap



Funding by Sector



Appeal:

BASIC NEEDS

SHELTER

WASH

1M

LIVELIHOODS

28%



95M



5M



13%



8M

5M

M 16M

1370

Funding by Agency

20%

Donors

0M

IOM	\$195K	UNHCR	\$28,403K
NRC	\$2,241K	UNICEF	\$120K
PWJ	\$919K	WFP	\$15,181K
SCI	\$1,058K	WVI	\$151K
UNFPA	\$373K		

