



01 January - 31 December 2020



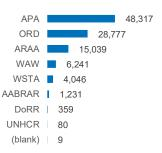
104,099

Individuals reached through provision of core relief items. (15,643 households reached against 10,000 target households)

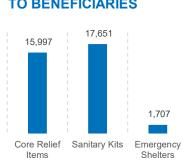
#### **DEMOGRAPHICS**

23,253 22,729 16.533 14 928 10.158 9.696 3,552 3,250 Male Female Male Female Male Female Male Female (0-5)(0-5)(6-17)(6-17)(18-59)(18-59)(60+)(60+)

## BENEFICIARIES BY PARTNER



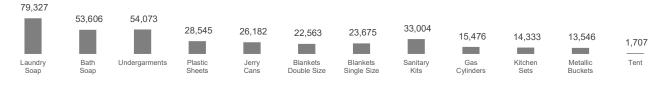
# PACKAGES DISTRIBUTED TO BENEFICIARIES



## BENEFICIARIES BY POPULATION



### **CORE RELIEF ITEMS DISTRIBUTED TO BENEFICIARIES**



#### **BENEFICIARIES BY MONTH**

