

# SPAIN Weekly snapshot - Week 3 (18 - 24 Jan 2021)

The charts below are based on figures from the Ministry of Interior and UNHCR estimates. All figures are provisional and subject to change





#### Total Sea and Land

2,748 Arrivals as of 24 Jan 2021<sup>2</sup> +48% Dif. 2020

Arrivals Week 3<sup>1</sup>
Dif. last week: +592%
Dif. 2020: +142%

Avg. daily arrivals Week 3<sup>1</sup> Dif. 2020; +142%

802 Avg. weekly arrivals in Jan so far<sup>2</sup> Dif. 2020: +48% Sea

**2,55**1
Arrivals as of 24 Jan 2021<sup>2</sup>

Dif. 2020 1,220 Arrivals Week 3

Dif. last week: +559% Dif. 2020: +190%

Avg. daily arrivals Week 3<sup>1</sup>
Dif. 2020: +190%

744
Avg. weekly arrivals in Jan so far<sup>2</sup>
Dif. 2020: +77%

### Land (Ceuta & Melilla)

**197**Arrivals as of 24 Jan 2021<sup>2</sup>

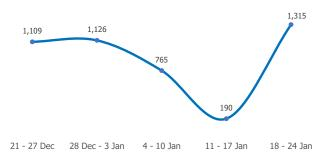
-53% Dif. 2020

95 Arrivals Week 3<sup>1</sup> Dif. last week: +1,800% Dif. 2020: -22%

Avg. daily arrivals Week 3¹
Dif. 2020: -22%

Avg. weekly arrivals in Jan so far<sup>2</sup>
Dif. 2020: -53%

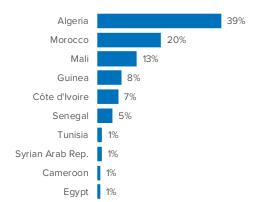
#### Sea and land arrivals during the last five weeks<sup>1</sup>



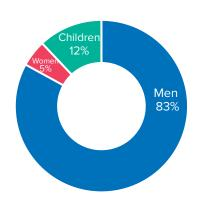
# Arrivals per month<sup>2</sup>



Most common nationalities, Jan - Sep 2020<sup>2</sup>



## Demographic breakdown, Jan - Dec 2020<sup>2</sup>



 $<sup>^{2}\</sup>mbox{Based}$  on figures from the Spanish Ministry of Interior and UNHCR estimates.