

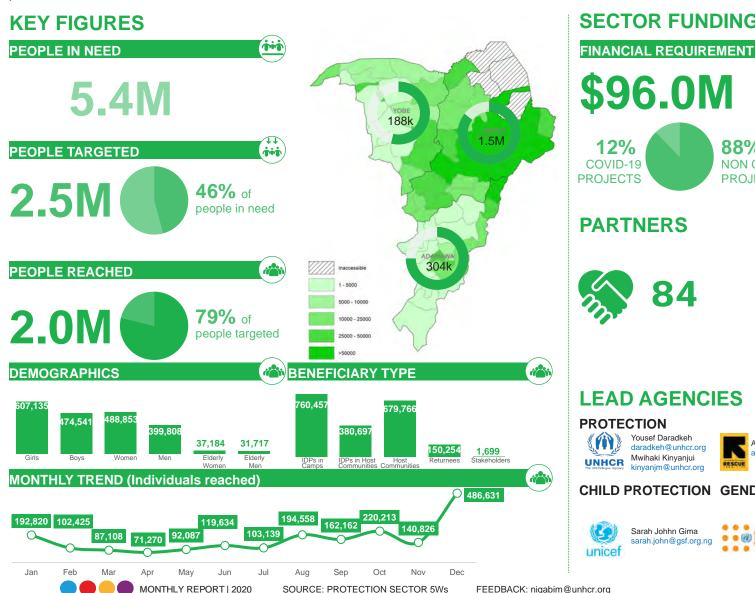
## PROTECTION: MONTHLY UPDATE January - December 2020







The conflict in the BAY states is first and foremost a protection crisis and the Protection Sector response aims to provide an environment where IDPs, returnees and host communities can enjoy their rights and are enabled to re-establish their lives through child protection, gender-based violence, mine action and housing land and properties. The sector targeted 2.5 million people comprising of internally displaced persons (IDPs), IDPs and Refugee Returnees, and Host Communities, initially the sector had a financial requirement of \$82.5M to implement 76 projects this was reviewed upward to \$96M to cover for new needs resulting from the COVID-19 pandemic. As of ending October, the sector has reached 1.7 million of the people targeted with different humanitarian assistance, this includes 1,400,000 through General Protection activities, 446,000 through Child Protection activites, 775,000 with Gender Based Violence activities. ties, 139,000 with Mine Action activites and 28,000 through Housing Land and Property activities. Funding remains a challenge, as of ending December the sector is funded at sixteen percent.

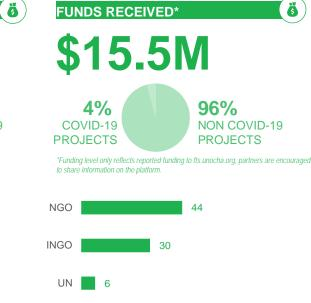


SOURCE: PROTECTION SECTOR 5Ws

## SECTOR FUNDING









#### CHILD PROTECTION GENDER-BASED VIOLENCE



Christain Sabum sabum@unfpa.org

Government

#### MINE ACTION



#### **HOUSING LAND AND PROPERTY**



FEEDBACK: nigabim@unhcr.org

## **GENERAL PROTECTION**

January - December 2020



General Protection outlined 3 objectives for 2020 which will be achieved through a set of interventions to prevent and/or address violations of human rights including abduction, arbitrary detention, forced displacement, restricted freedom of movement, lack of documentation, human trafficking and access to justice. The specific activities will include human rights monitoring, vulnerability screening, referral mechanisms, provision of documentation and legal advice, awareness creation. As of ending December 1.4 million of the people targeted has been reached through activities in the HRP.

## **KEY FIGURES** \* PEOPLE IN NEED 3.9M 11 PEOPLE TARGETED **51%** of 2.0M people in need PEOPLE REACHED 1.4M **72%** of people targeted DEMOGRAPHICS BENEFICIARY TYPE 114,209 1.503 MONTHLY TREND (Individuals reached) Total Reached

### **OVERVIEW BY SECTOR OBJECTIVES AND INDICATORS**

1. Enhance civilians' protection from harm and respond to specific needs and risks with timely and

	ans' protection from narm protection services.	and respond to specific ne	eds and risks with timely	/ and
Number of vulnera monitored	TARGET, registered and	COVERAGE		
	209,966	190,034	400,000	52%
Number of vulnerable women, girls, boys and men referred for inter-sectoral assistance that receive support services				
	49,413	50,587	100,000	49%
Number of women protection-specific	vided with			
27,392		112,608	140,000	20%
Number of vulnerable women, girls, boys and men provided with general information about availability of essential services and complaints mechanisms				
110,085		389,915	500,000	22%
2. Improve affects	ed persons' access to the	eir rights and strengthen the	overall protection envir	onment.
Number of women	, girls, boys and men provid	ded with access to legal and la	and documentation	
	664,128	335,	1,000,000	66%
Number of women, girls, boys and men provided with legal aid services for access to justice				
8,76	3	16,237	25,000	35%
Number of persons (IDP and returnees, host community members, Government officials, service providers and humanitarian workers) provided with training on protection principles				
4,0	26	5,974	10,000	40%
3. Promote the cr movement.	reation of conditions for s	safe, voluntary and durable s		reedom of

Number of women, girls, boys and men receiving protection information and assistance to counter negative coping mechanisms

> 324.024 175.976

65%

## CHILD PROTECTION

January - December 2020



At least 1 million girls (53per cent) and boys (47 per cent) in need of care and protection from abuse, discrimination, exploitation, neglect and violence in north-east Nigeria are targeted with child protection interventions. Prevention and response priorities will focus on vulnerable children, their caregivers and communities amongst IDPs, returnee and host communities most affected by the conflict, and based on the level of needs, vulnerabilities and coping mechanisms. Girls and boys between the age of 6 to 17 years, including adolescents, form 28 per cent and 25 per cent of the estimated population in need of child protection services respectively. The Sub-Sector response has prioritised localities most affected by the conflict, with Adamawa State representing 13%, Borno State 77% cent and Yobe State 10% of the targeted population.

### **KEY FIGURES**

PEOPLE IN NEED

1.8M

PEOPLE TARGETED

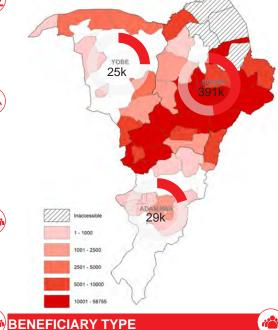
1.1M

61% of people in need

PEOPLE REACHED

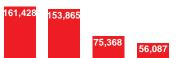
446K

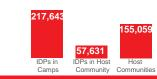
41% of people targeted



16,415

#### DEMOGRAPHICS







Jun

#### OVERVIEW BY SECTOR OBJECTIVES AND INDICATORS

1. Conflict-affected children, adolescents and caregivers' well-being is enhanced through provision of quality mental health and psychosocial support services and information on child care and protection.

		TARGET	COVERAGE
Number of children and adole	escents benefiting from psychosocial suppor	t services.	
254,347	289,653	544,000	47%
Number of children and adole	escents benefiting from mental health service	es.	
220	1,280	1,500	15%
Number of caregivers benefit	ing from psychosocial support services and	mental health services.	
	29,729	25,000	119%
Number of community memb information on child care and	ers and caregivers of conflict-affected childre protection.	en who benefit from	
73,359	176,641	250,000	29%
			1

2. Girls and boys facing protection risks have access to comprehensive case management services

Number of girls and boys affected by protection risks who receive specialized support services.

	4,271	3,500	122%
Number of unaccompanied and se			
351	549	900	39%
Number of children affected by protection risks (family separation, violence, neglect, abuse, etc.) placed in alternative care arrangements.			
	7,838	4,400	178%
Number of girls and boys living with disabilities affected by protection risks who receive specialized support services.			
83	167	250	33%

3: Grave violations against children are monitored and reported; and children and adolescents who have suffered from such violations, including those formerly associated with armed groups or those returning from captivity, are supported to successfully reintegrate into their communities.

Number of children and adolescents suffering from grave child rights violations, including those formerly associated with armed groups or returning from captivity, who benefited from socio-economic assistance to successfully reintegrate into their communities.

6.645

4.400 151%

19%

Number of conflict-affected girls, boys, women and men and young people affected by grave child rights violations who benefit from information on grave child rights violations.

57.495

242,505

300.000

Sep

Oct

## GENDER BASED VIOLENCE

January - December 2020



24%

170%

15%

20%

0%

121%

100.000

200

100.000

15

The overarching goal of the GBV Sub-Sector response plan is to provide safe and comprehensive services to those affected by genderbased violence and facilitate the recognition that GBV programming is the responsibility of all humanitarian actors and needs to be addressed with adequate, comprehensive and coordinated actions. The response plan is guided by three approaches: Life-saving response to survivors and those at risk of violence; GBV prevention and integration of GBV risk mitigation aimed at promoting dignity and safety in humanitarian action. Promotion of women leadership and participation in camp oversight groups will be prioritised. Emphasis is also placed on upholding accountability, prevention measures and support to survivors.

## the zero tolerance for Sexual Exploitation and Abuse (SEA) across the humanitarian system through promoting **KEY FIGURES** PEOPLE IN NEED 1.9M PEOPLE TARGETED 68% of 1.3M people in need 44k PEOPLE REACHED 775K people targeted **DEMOGRAPHICS** BENEFICIARY 9,826 MONTHLY TREND (Individuals reached) 60,873 61.440

#### OVERVIEW BY SECTOR OBJECTIVES AND INDICATORS 1. Improved access to quality lifesaving and well-coordinated GBV response services for survivors and individuals at risk. Number of survivors provided with GBV case management and specialized services (medical including psychiatric services, psychosocial services, access to justice, safety options and security mechanisms).

200.000 46% 91.744 108.256 Number of individuals at risk who receive immediate material assistance including dignity kits 250.000 12% 219,829 Number of practitioners benefitting from training/capacity building initiatives, who demonstrate increased knowledge in improving the quality of service provision 1,000 159% 1.585 2: Enhanced wellbeing among survivors/vulnerable individuals through survivor centred service provision and GBV risk mitigation efforts into humanitarian response efforts.

Number of beneficiaries who demonstrate improved capacity from peer support, mentoring/ coaching, skills building and empowerment programs

150,000 36,408 113,592

Number of beneficiaries (survivors and women/girls formerly abducted/associated with the armed groups & forces, survivors of trafficking) successfully reintegrated into a healthy social environment

97.819

Number of frontline responders who demonstrate awareness on services for GBV/TIP/WAFAAG and

ability to make safe referrals to appropriate assistance 5.941 3.500

Number of relevant institutions/facilities (state services and humanitarian partners) that demonstrate

increased capacity in provision of survivor centred services 29

171

3: Strengthened community resilience and systems/institutions that prevent and respond to genderbased violence including harmful practices.

Number of beneficiaries who access increased social and safe economic/livelihood/income generation opportunities.

Number of relevant institutions and systems that are enabled (either established and/or strengthened) to plan, fund, and deliver multi-sectoral programmes that prevent and respond to GBV, including harmful practices

79.719

Number of persons reached through sensitization, community engagement and capacity building on

GBV prevention and principles that address negative social norms 582.286 482.721

MONTHLY REPORT | 2020

20.281

2,181



# MINE-ACTION January - December 2020



January - December2020

The target population will benefit from life-saving risk education, mapping and marking of hazardous areas, development of community-owned protection and resilience mechanisms and identification and referral of survivors and



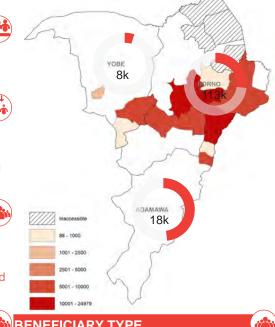




PEOPLE REACHED



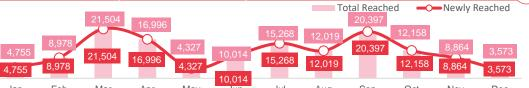
# people targeted



#### **BENEFICIARY TYPE** DEMOGRAPHICS



#### MONTHLY TREND (Individuals reached)



## OVERVIEW BY SECTOR OBJECTIVES AND INDICATORS

1. Enhance civilians' protection from harm and respond to specific needs and risks with timely and comprehensive protection services. COVERAGE

Number of people (IDPs, returnees, host community members, Government officials, service providers and humanitarian workers), benefitting from mine action activities

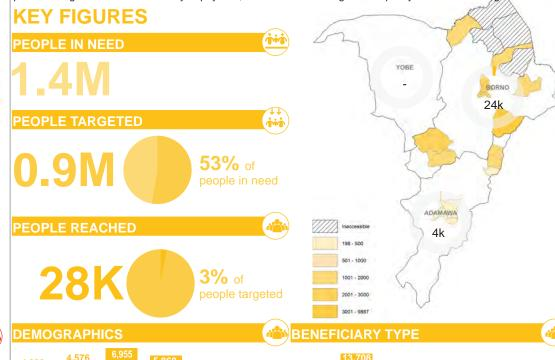
138.853

493.147

632.000 22%

The HLP sub-sector is coordinating and strengthening HLP interventions for the displaced and conflict-affected population. This objective responds to the common HLP challenges of insecure tenure on temporary settlements, poor housing conditions and inability to pay rent, and limited knowledge and capacity to access HLP rights.

**HOUSING LAND AND PROPERTY** 







1. Enhance civilians' protection from harm and respond to specific needs and risks with timely and

comprehensive protection services.  Number of women, girls, boys and men receiving information counseling and legal advice housing, land and property rights.	TARGET ON	COVERAGE
25,466	10,000	255%
Number of people receiving support of housing, land and property dispute management	•	
<b>2,621</b> 22,379	25,000	10%