



Registered Syrian Refugees in Host Countries

May 2021 / Egypt, Iraq, Jordan, Lebanon, and Turkey

Demography of registered Syrian refugees Registered Syrian refugees female 5,605,880 **age:** 0 - 4 5 - 11 12 - 17 18 - 59 60+ In-camp 280,670 **age:** 0 - 4 5 - 11 12 - 17 18-59 60+ Registered Syrian refugees (Urban, peri-Urban, rural) 5,325,210 **age:** 0-4 5 - 11 12 - 17 18 - 59 60+

Key figures



66.3%

of people in need in the region are women or children



95%

of Syrian refugees across the region reside within the host community, mainly in urban areas; 5 % reside in camps



Some 35%

of children are out of school and a significant number of children are missing out on distance learning opportunities



In 2020, over 60 %

of the households reported loss of job and entire income due to the pandemic in some countries

Population of registered Syrian refugees within the region



3,672,646

registered Syrian refugees

3,672,646 projected registered Syrian

refugees by December 2021

3,672,646

estimated total number of Syrians

Iraq



247,305

registered Syrian refugees

255,000

projected registered Syrian refugees by December 2021

247,305

estimated total number of Syrians

Egypt



132,408

registered Syrian refugees

136,000

projected registered Syrian refugees by December 2021

500,000

estimated total number of Syrians

Lebanon



855,172

registered Syrian refugees

800,000

projected registered Syrian refugees by December 2021

1,500,000

estimated total number of Syrians

Jordan



666,692

registered Syrian refugees

633,314

projected registered Syrian refugees by December 2021

1,300,000

estimated total number of Syrians

TOTAL

5,605,880*

registered Syrian refugees as of 31 May 2021

5,496,125

projected registered Syrian refugees by December 2021

7,217,621

estimated total number of Syrian refugees

www.unhcr.org

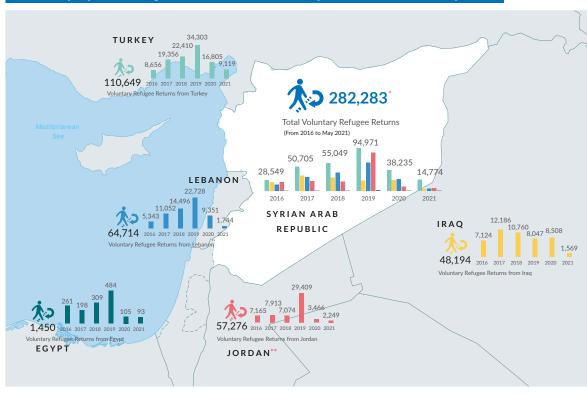
^{*} The total includes Turkey, Iraq, Egypt, Lebanon, Jordan, and North Africa Data from UNHCR: https://data2.unhcr.org/en/situations/syria





Return

Voluntary Syrian Refugee Returns as Verified by UNHCR as of 31 May 2021



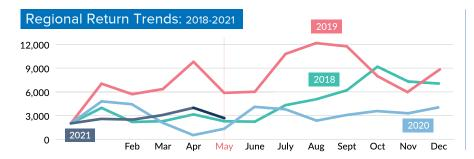
*The numbers reported are only those verified or monitored by UNHCR and do not reflect the entire number of returns, which may be significantly higher.

"Since the reopening of the
border on 15
October 2018,
the methodology
for returns data
was adapted. The
return data after
15 October 2018
remains tentative
and is undergoing
validation and readjustments.

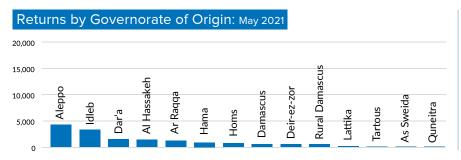
Daily return average in 2021 **98**

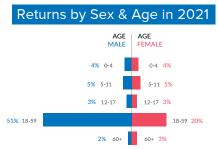
Monthly return average in 2021 **2.955**

Returns so far in 2021 **14,774**









www.unhcr.org 2

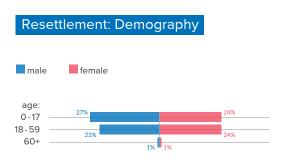




Resettlement

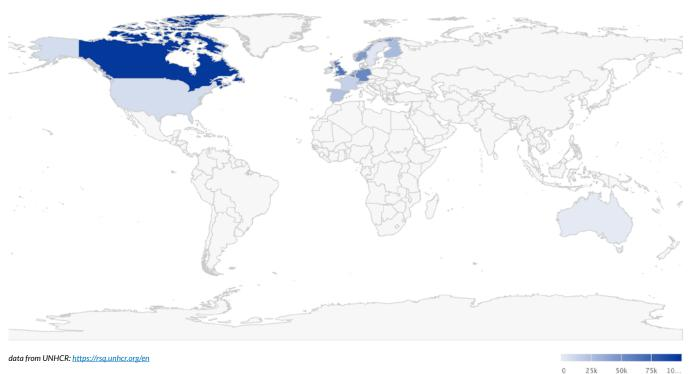
Resettlement Submissions in 2021

Country of Asylum	2021 Submissions and Resubmissions												D	2021 epartur	es											
Egypt	247	10	22	22	119	74								181	44	19	37	29	52							
Iraq	326	71	35	31	135	54								64	12	25	0	13	14							
Jordan	982	47	177	321	310	127								623	62	244	121	58	138							
Lebanon	2,143	372	174	346	584	667								1,140	5	240	275	355	265							
Turkey	2,792	465	100	417	1,160	650								1,533	248	379	333	281	292							
	6,490	Jan	Feb	Mar	Apr	May	Jun	Jul .	Aug	Sep	Oct	Nov	Dec	3,541	Jan	Feb	Mar	Apr	May	Jun	Jul	Aug	Sep	Oct	Nov	Dec





Main Countries of Resettlement in 2021



For more information, please contact Ryan Marshall, Senior Inter-Agency Coordinator, marshall@unhcr.org and Annika Gerlach, Inter-Agency Coordination Officer, gerlacha@unhcr.org

www.unhcr.org 3