

SPAIN Weekly snapshot - Week 32 (9 - 15 Aug 2021)

The charts below are based on figures from the Ministry of Interior and UNHCR estimates. All figures are provisional and subject to change



18,453 Arrivals as of 15 Aug 2021² Arrivals Week 321 Dif. last week: +88%

Dif. 2020: +65% Avg. daily arrivals Week 321 Dif. 2020: +65%

Total Sea and Land

Avg. weekly arrivals in Aug so far² Dif. 2020: +32%

1,073 Arrivals Week 321 Dif. last week: +92% Dif. 2020: +64%

Avg. daily arrivals Week 321

856 Avg. weekly arrivals in Aug so far² Dif. 2020: +31%

Land (Ceuta & Melilla)

15 Aug 2021²

Dif. 2020

14 Arrivals Week 321 Dif. last week: -22% Dif. 2020: +94%

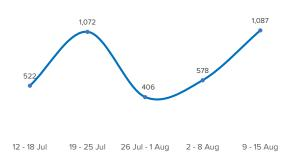
Avg. daily arrivals Week 32¹ Dif. 2020: +94%

Avg. weekly arrivals in Aug so far² Dif. 2020: +107%

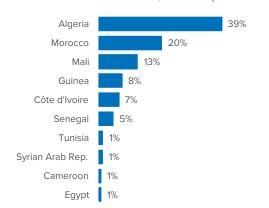
Sea and land arrivals during the last five weeks¹

Dif. 2020

1,087



Most common nationalities, Jan - Sep 2020²



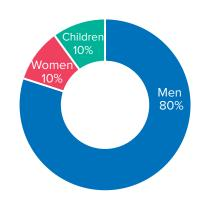
Arrivals per month²

Sea

Dif. 2020



Demographic breakdown, Jan - Sep 2020²



UNHCR / Aug 19 2021

Source: UNHOR Spain data portal & Ministry of Interior

Note: official data of arrivals in Ceuta from 17 May onwards have not been made available and are currently under analysis by the Ministry of Interior. UNHOR will include this information as soon as it becomes available.

Based on UNHCR estimates

²Based on figures from the Spanish Ministry of Interior and UNHCR estimates