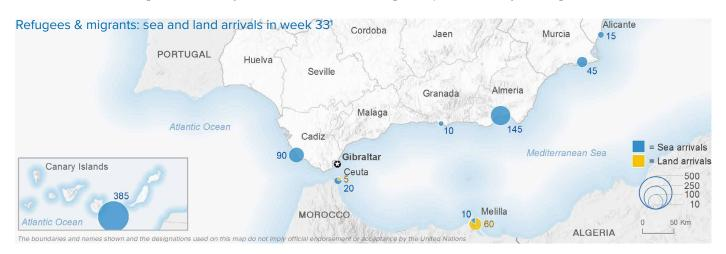


SPAIN Weekly snapshot - Week 33 (16 - 22 Aug 2021)

The charts below are based on figures from the Ministry of Interior and UNHCR estimates. All figures are provisional and subject to change



Total Sea and Land 19,236 Dif. 2020 22 Aug 2021² Arrivals Week 33 Dif. last week: -28% Dif. 2020: +19% Avg. daily arrivals Week 331 Dif. 2020: +19% 843 Avg. weekly arrivals in Aug so far² Dif. 2020: +28%

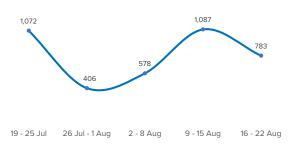
Sea +54% Dif. 2020 718 Arrivals Week 33¹ Dif. last week: -33% Dif. 2020: +10% 103 Avg. daily arrivals Week 331 Avg. weekly arrivals in Aug so far² Dif. 2020: +24%

Land (Ceuta & Melilla) 979 Dif. 2020 22 Aug 2021² **65** Arrivals Week 331 Dif. last week: +364% Dif. 2020: +800%

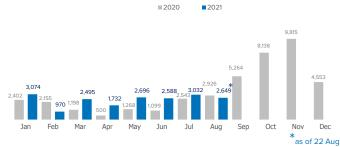
> Avg. daily arrivals Week 331 Dif. 2020: +772%

Avg. weekly arrivals in Aug so far² Dif. 2020: +327%

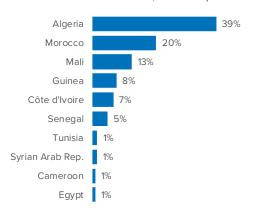
Sea and land arrivals during the last five weeks¹



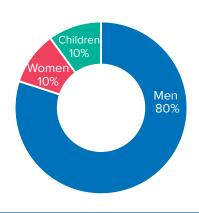
Arrivals per month²



Most common nationalities, Jan - Sep 2020²



Demographic breakdown, Jan - Sep 2020²



UNHCR / Aug 24 2021

Source: UNHOR Spain data portal & Ministry of Interior

Note: official data of arrivals in Ceuta from 17 May onwards have not been made available and are currently under analysis by the Ministry of Interior. UNHOR will include this information as soon as it becomes available.

Based on UNHCR estimates

²Based on figures from the Spanish Ministry of Interior and UNHCR estimates