

Eritrean Refugees Overview in Sudan

as of 31 December 2021

Eritrean Refugees and Asylum-seekers



126.741 ndividuals





Average Family Size

Population Distribution* 83% of population



Persons with Disabilities*

3.426

3% of Eritrean registered population are persons with

Unaccompanied and Separated Children¹

1.457

* As of 30 Nov 2021. Registration Statistics Since 2018 **Registration Status**

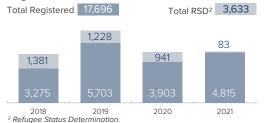






live out of camps



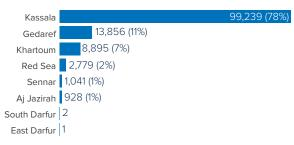


largely from Eritrea. The Commission of Refugees (COR) receives and assists asylum-seekers at the border where they are temporarily hosted in reception centres.

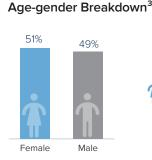
UNHCR continues to receive new arrivals in East Sudan,

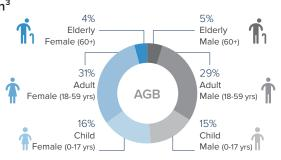
Within 1-2 weeks they are transported to Shagarab camps where they undergo screening, registration, and Refugee Status Determination (RSD) while receiving life-saving services and shelter.

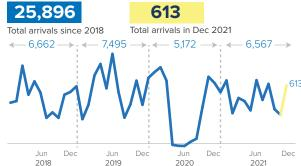
Eritrean Refugees and Asylum-seekers Per State



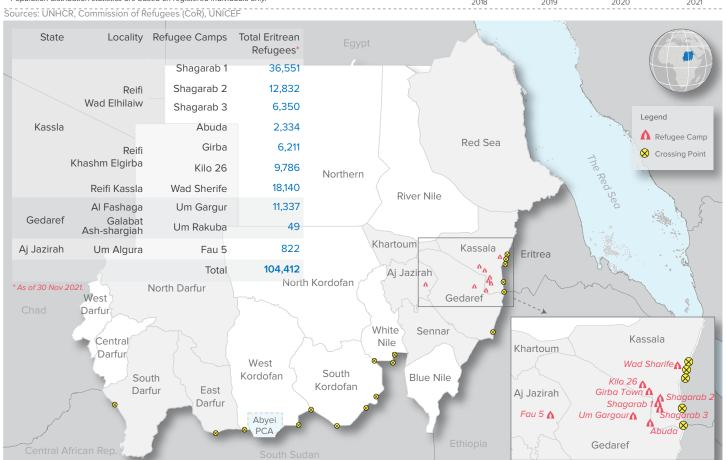
New Arrivals Trends (2018 - 2021)







³ Population distribution statistics are based on registered individuals only.



The boundaries and names shown and the designations used on this map do not imply official endorsement or acceptance by the United Nations

Abyei region: Final status of the Abyei area is not yet determined.



