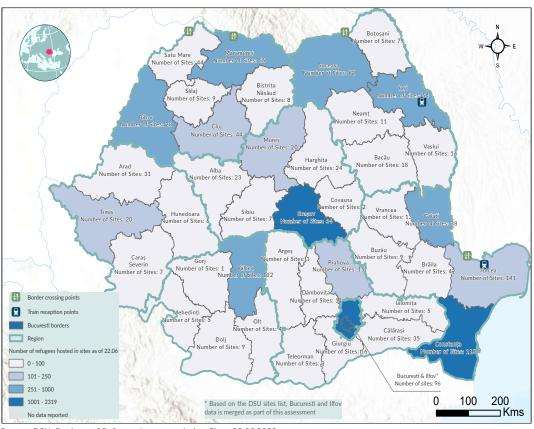
## Background & Methodology

As of 27 June 2022, more than 8 million refugees have reportedly fled Ukraine, with 1,205,405 refugees crossing the border into Romania, around 83,321 of whom have remained in the country (UNCHR). To respond to their needs, the Romanian authorities and civil society organisations have established 1,328 Refugee Accommodation Sites across the country. As of 22 June, these centres had the capacity to host 50,599 refugees, and are currently hosting 8,813 refugees.

To understand the needs of these centres, REACH, with the support of UNHCR, conducted key informant interviews (KIIs) with site focal points who reported on the situation in the centres. Baseline data collection took place between 17 May and 24 June through in person and phone interviews. Sites reported by DSU to host over 15 refugees were contacted to be part of the assessment. This factsheet presents the main requests **from 115 assessed sites.** 

Findings should be considered indicative.

## **Sites Locations**



Source: DSU, Registry of Refugee Accommodation Sites, 22.06.2022

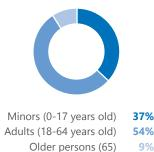
# Average number of refugees per site surveyed 35

# **Key information**

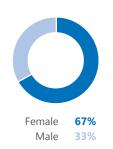
#### % of sites with the following vulnerable groups present

Single parents	33%
Persons with disabilities	28%
Pregnant/lactating women	25%
Persons with serious medical conditions	19%

#### Age breakdown



## Gender breakdown



## % of sites by hosting capacity (out of 115 sites)

59%	28%	13%
20-50	51-100	More than
people	people	100 people

## **Total reported capacity of sites**

8,813		41,186
# of peopl currently h at the site	nosted	<b>#</b> of places available at the sites

## Stay duration in the assessed sites





# **Refugee Accommodation Site Monitoring**

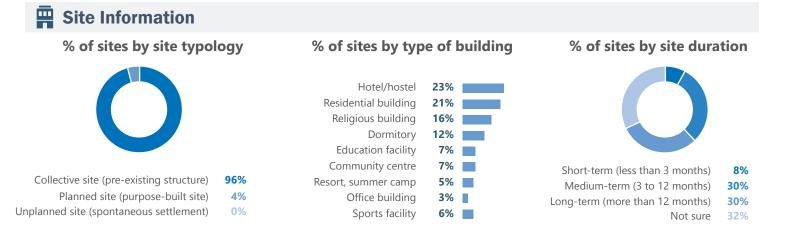
## **Most Requested Items from sites**

Below is an overview of items requested by sites during semi-structured in-person and phone interviews with KIs. In view of the high rotation of refugees going in and out of sites, the requested items are based on ongoing requirements for normal site functioning. These requests do not necessarily mean sites do not currently have the requested items. Rather, these requests may be based on forward looking considerations about maintaining steady supplies. However, shortages of food and medical supplies have been reported.

Types of items		% of sites % of sites that requesting items they opened*		Comparison
	Food	75%	81%	+6%
	Baby food	46%	62%	+16%
	Cooking items	40%	35%	-5%
	Sleeping items	38%	55%	+17%
0	Hygiene items	78%	81%	+3%
	Cleaning items	79%	60%	-19%
Ċ	Infant supplies	43%	54%	+11%
††	Children clothes	39%	60%	+21%
1	Adult clothes	39%	63%	+24%
+	Medical supplies	60%	54%	-6%
Ĉi	PwD and people of age supplies	10%	19%	+9%
(((	Other appliances	52%	40%	-12%
	Education items	67%	No data collected	

\*The sites that reported receiving assistance mentioned the sources of donations to be NGOs (62%), the host community (47%), private organisations (47%), local authorities (24%), the Romanian Governement (7%) and UN agencies (4%) (multiple choices question)





**Child-protection services** 

service

Galati

Satu Mare

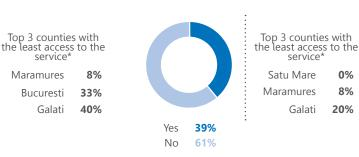
0%

8%

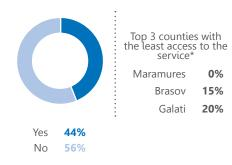
20%

## Are the following services available on the sites?





#### **Gender-Based Violence services**



## Mental and psychological support

C	
Yes	38%
No	62%

59%

41%

Yes

No

## Top 3 counties with the least access to the service\*

service<sup>3</sup>

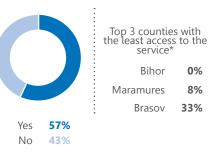
Maramures

Bucuresti

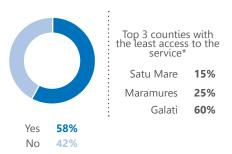
Galati

0%	Maramures
0%	Satu Mare
<b>20</b> %	Galati


## **Basic medical services**



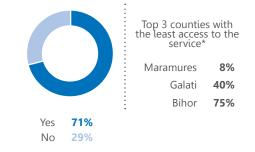
#### **PwD and PwSN access**



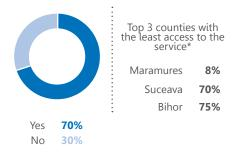
#### **Complaints and Response Mechanism**



## **Translation services**



## **Formal education**



\*From the following list of counties with three or more assessed sites: Bihor, Brasov, Bucuresti, Galati, Iasi, Maramures, Satu Mare and Suceava



# County-Level Information

County	# of sites	# of sites assessed	# refugees hosted	Capacity	Occupancy
ALBA	23	1	51	318	16%
ARAD	31	0	38	872	4%
ARGES	1	0	2	250	1%
BACAU	18	2	96	565	17%
BIHOR	28	4	340	1254	27%
BISTRITA NASAUD	8	1	29	517	6%
BOTOSANI	79	0	71	2796	3%
BRAILA	42	0	89	1063	8%
BRASOV	64	10	1049	2362	44%
BUCURESTI-ILFOV	96	24	2319	4778	49%
BUZAU	9	1	35	374	9%
CALARASI	35	0	72	1901	4%
CARAS SEVERIN	7	0	0	280	0%
CLUJ	44	0	206	1519	14%
CONSTANTA	113	1	1524	4892	31%
COVASNA	2	0	11	46	24%
DAMBOVITA	14	0	0	513	0%
DOLJ	9	0	28	413	7%
GALATI	38	5	438	1803	24%
GIURGIU	16	0	0	557	0%
GORJ	1	0	2	36	6%
HARGHITA	24	0	40	467	9%
HUNEDOARA	6	0	0	281	0%
IALOMITA	5	0	10	153	7%
IASI	54	14	349	2559	14%
MARAMURES	55	12	254	1638	16%
MEHEDINTI	5	0	1	150	1%
MURES	20	0	101	437	23%
NEAMT	11	1	83	566	15%
OLT	4	0	0	161	0%
PRAHOVA	15	2	182	750	24%
SALAJ	9	0	8	493	2%
SATU MARE	44	13	57	2605	2%
SIBIU	7	1	58	262	22%
SUCEAVA	82	11	381	3250	12%
TELEORMAN	3	0	19	78	24%
TIMIS	20	0	137	723	19%
TULCEA	141	0	187	4916	4%
VALCEA	112	1	526	2610	20%
VASLUI	16	1	9	1061	1%
VRANCEA	13	1	11	330	3%
Total	1324	115	8813	50599	17%

Source: DSU, Registry of Refugee Accommodation Sites, 22.06.2022

