

People displaced between

June 2021 and June 2022

REGIONAL BUREAU FOR WEST AND CENTRAL AFRICA ECOWAS Countries - Education Dashboard: 2021-2022 School Year

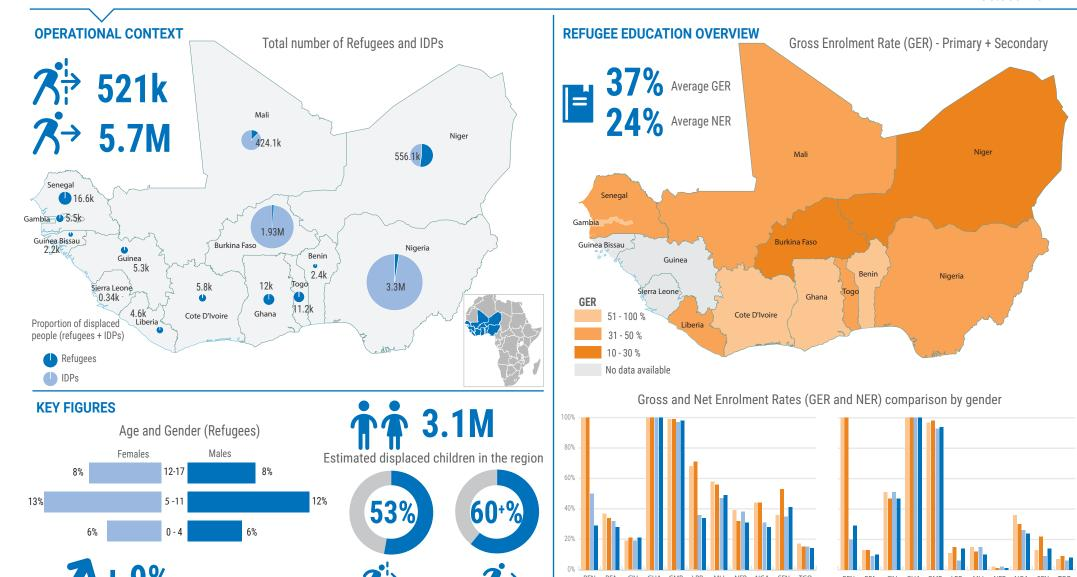
October 2022

Secondary

NER Female

NER Male

Selected countries: BEN: Benin; BFA: Burkina Faso; CIV: Ivory Coast; GHA: Ghana; GMB: Gambia; LBR: Liberia; MLI: Mali; NER: Niger; NGA: Nigeria; SEN: Senegal; TGO: Togo



Children among

the IDPs*

Children among

the refugees

Primary

GER Female

GER Male



REGIONAL BUREAU FOR WEST AND CENTRAL AFRICA **ECOWAS Countries - Education Dashboard: 2021-2022 School Year**

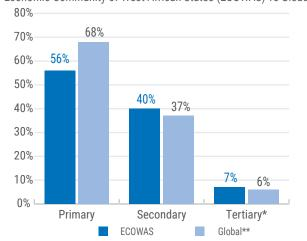
October 2022







Estimated proportion of refugee children out of school Comparison of refugee enrolment rates by school level for Economic Community of West African States (ECOWAS) vs Globally



* The estimated proportion of 18-24 youth enrolled in higher education or technical and vocational education and training (TVET).

44.8k

8%

UNHCR'S EDUCATION RESPONSE AND ASSISTANCE

Children/youth reached by level













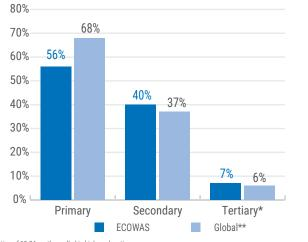
Secondary











** Global enrolment rates refer to the 2020-2021 school year

Children/youth reached by status



KEY ACHIEVEMENTS



Classrooms built or rehabilated



Refugees supported with **Higher Education Scholarships** (including through Connected Education and Complementary Education Pathways) Female Male

Schools supported with WASH interventions

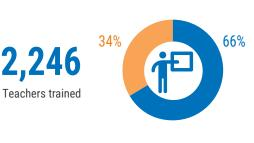


75,333

Children assisted with school kits



Children assisted with cash-based interventions (CBI)



Male Female