

# **Eritrean Refugees Overview in Sudan**

as of 31 October 2022

#### Eritrean Refugees and Asylum-seekers



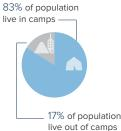
133.918

ndividuals

4.639

Average Family Size

#### **Population** Distribution



Persons with Disabilities

3.438

3% of Eritrean registered population are persons with disabilities

Unaccompanied and Separated Children<sup>1</sup>

263

### UNHCR continues to receive new arrivals in East Sudan, largely from Eritrea. The Commission of Refugees (COR) receives and assists asylum-seekers at the border where they are temporarily hosted in reception centres.

Within 1-2 weeks they are transported to Shagarab camps where they undergo screening, registration, and Refugee Status Determination (RSD) while receiving life-saving services and shelter.

# **Registration Status**



133,918 Individually Registered

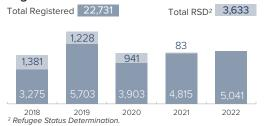


Households Registered

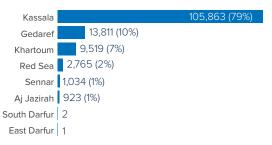


Un-registered

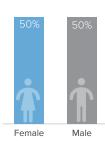
## Registration Statistics Since 2018

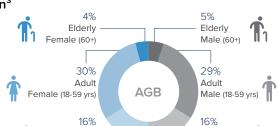


### Eritrean Refugees and Asylum-seekers Per State

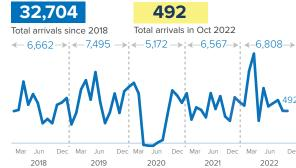


### Age-gender Breakdown<sup>3</sup>





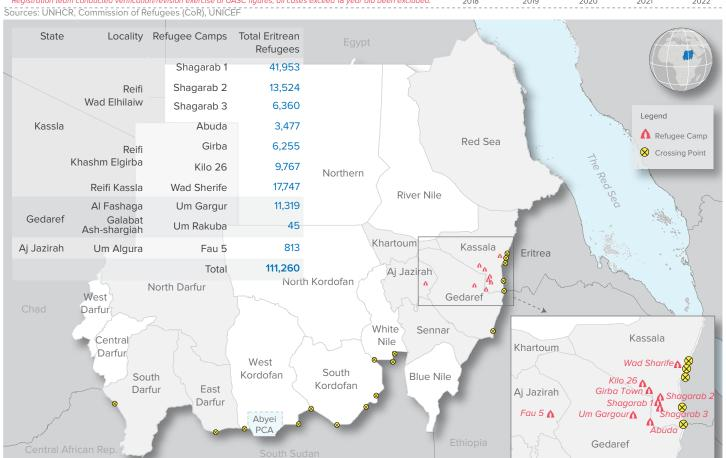
### New Arrivals Trends (2018 - 2022)



<sup>3</sup> Population distribution statistics are based on registered individuals only.

Female (0-17 yrs)

Child



Child Male (0-17 yrs)

The boundaries and names shown and the designations used on this map do not imply official endorsement or acceptance by the United Nations

Abyei region: Final status of the Abyei area is not yet determined.

This document and further information are available on UNHCR Sudan data-portal, please click on the link https://data2.unhcr.org/en/country/sdn, or scan the QR code For Feedback Contact: UNHCR - Sudan, Information Management Unit, SUDKHIM@unhcr.org

