

as of 30 November 2022

KEY POPULATION STATISTICS

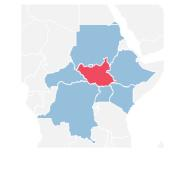
7.4.92 MILLION **REFUGEES & ASYLUM-SEEKERS**

11.65 MILLION INTERNALLY DISPLACED PERSONS

パマ158,104 **REFUGEE RETURNEES IN 2022**

The East and Horn of Africa and Great Lakes region is host to some 4.92 million refugees and asylum seekers, the majority (2.21 million) from South Sudan. A further 11.65 million people are internally displaced in the region, as a result of conflict and natural disasters. A total of 8,083 refugees returned to their countries of origin in November 2022.

SOUTH SUDAN SITUATION



2.25 million **X**÷ South Sudanese refugees in neighbouring countries

7,→

2.23 million nternally displaced in South Sudan

620.183 Refugee returnees since Nov 2017

321.218 Refugees hosted in South Sudan



Burundian refugees in neighbouring

7,600 nternally displaced in Burundi

206,930 **X**2 Refugee returnees since Sept 2017

88,265

Refugees hosted in Burundi

*The 7,600 IDP figure refers to the IDPs of concern to UNHCR. This figure has been revised down from the total 83,588 IDP reported in Burundi (IOM/DTM), the majority who are displaced due to natural disasters

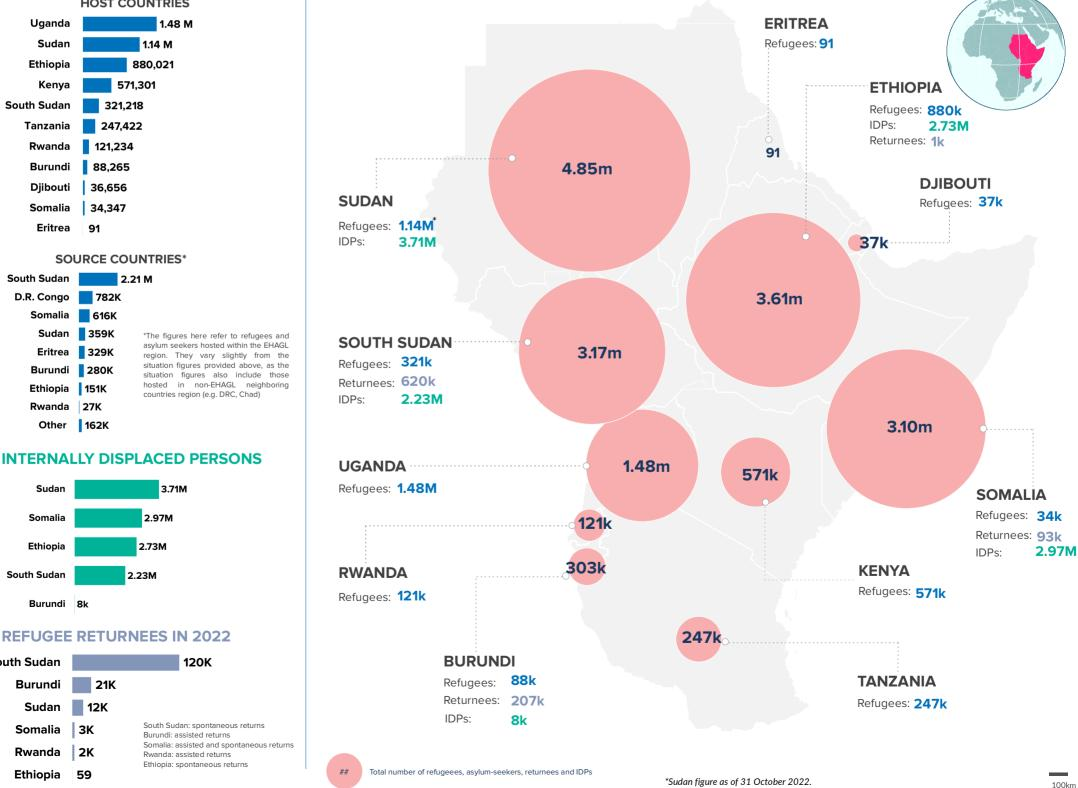
SOMALIA SITUATION **ETHIOPIA SITUATION** ☆ 145,981 1 7 685,799 Ethiopian refugees in neighbouring Somali refugees in neighbouring countries countries 3 → 2.73 million 2.97 million 7→ Internally displaced in Somalia Internally displaced in Ethiopia 93.380 766 RS. Assisted refugee returnees since Refugee returnees (2021) Dec 2014 34.347 880.021 Refugees hosted in Ethiopia

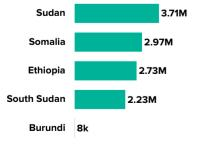
**ERRATA CORRIGE: Sources : DTM Ethiopia - Endorsed National Displacement Report 13 (June - July 2022)

HOST COUNTRIES Uganda 1.48 M 1.14 M Sudan Ethiopia 880,021 Kenya 571,301 South Sudan 321,218 247,422 Tanzania Rwanda 121,234 Burundi 88,265 Djibouti 36,656 Somalia 34,347 Eritrea 91 SOURCE COUNTRIES^{*} South Sudan 2.21 M D.R. Congo 782K Somalia 🗧 616K Sudan 🗧 359K *The figures here refer to refugees and asylum seekers hosted within the EHAGL region. They vary slightly from the Eritrea 329K

REFUGEES AND ASYLUM-SEEKERS

REFUGEES, ASYLUM-SEEKERS, REFUGEE RETURNEES and IDPs as of November 2022





Burundi

Ethiopia 151K

Rwanda 27K Other 162K

280K

REFUGEE RETURNEES IN 2022

South Sudan		120K	
Burundi	21K		
Sudan	12K		
Somalia	ЗК	South Sudan: spontaneous returns Burundi: assisted returns	
Rwanda	2K	Somalia: assisted and spontaneous returns Rwanda: assisted returns	
Ethiopia	59	Ethiopia: spontaneous returns	##

The boundaries and names shown and the designations used on this map do not imply official endorsement or acceptance by the United Nations.

Final boundaries between the Republic of Sudan and the Republic of South Sudan and Somalia and Ethiopia has not yet been determined. Final status of the Abyei area is not yet determined.

Creation date: 22 Dec 2022 Sources: Geographic data: UNCS. Population statistics: UNHCR Monthly Statistical Reports 30 November 2022 or latest available, IDP statistics from OCHA, IOM. Statistics should be considered provisional and subject to change. Author: UNHCR Regional Bureau for East, Horn of Africa and Great Lakes region Feedback: DIMAEHAGL@unhcr.org