

# SPAIN Weekly snapshot - Week 3 (16 - 22 Jan 2023)

The charts below are based on figures from the Ministry of Interior and UNHCR estimates. All figures are provisional and subject to change

Refugees & migrants: sea and land arrivals in week 31



### **Arrivals in Spain**

1,055 Arrivals as of 22 Jan 2023<sup>2</sup> -64% Dif. 2022

**1,019 Sea Arrivals**<sup>2</sup>
Dif. 2022: -65%

**36**Land Arrivals<sup>2</sup>
Dif. 2022: -10%

Arrivals Week 3<sup>1</sup>
Dif. last week: -62%
Dif. 2022: -90%

## ■ Western Mediterranean

653 Arrivals as of 22 Jan 2023<sup>2</sup>

-7% Dif. 2022

617 Sea Arrivals<sup>2</sup> Dif. 2022: -7%

Land Arrivals<sup>2</sup> Dif. 2022: -10%

66
Arrivals Week 3<sup>1</sup>
Dif. last week: -73%
Dif. 2022: -71%

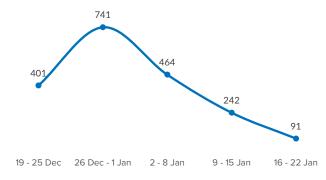
# Northwest African maritime (Canary Islands)

402 Arrivals as of 22 Jan 2023<sup>2</sup> -82% Dif. 2022

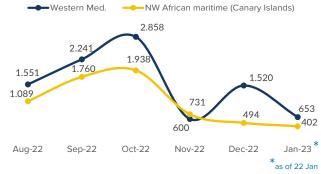
**402**Sea Arrivals<sup>2</sup>
Dif. 2022: -82%

Arrivals Week 3<sup>1</sup>
Dif. last week: -%
Dif. 2022: -97%

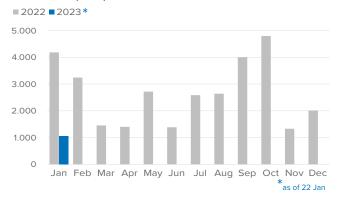
#### Arrivals in Spain during the last five weeks<sup>1</sup>



# Arrivals in Spain by route during the last six months<sup>2</sup>



#### Arrivals in Spain per month<sup>2</sup>



### Arrivals in Spain per year<sup>2</sup>

