

# **Central African Republic Refugees in Sudan**

as of 31 January 2023

### **CAR Refugees** and Asylum-seekers



24.369

Individuals



Average Family Size

#### **Population** Distribution

1% of population

live in camps<sup>1</sup>



204

2% of CAR registered population are persons with

Persons with

Disabilities

#### Unaccompanied and Separated Children

147

<sup>1</sup> Um Shalaya camp in Azum/ Central Darfu

99% of population

live out of camps

## \*Registration Status



2,703

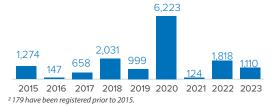
Registered

7.101

43%

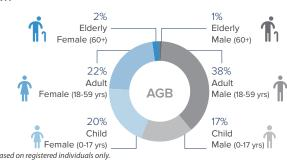
Un-registered

## Registration Since 2015<sup>2</sup>



## \*Age-gender Breakdown³

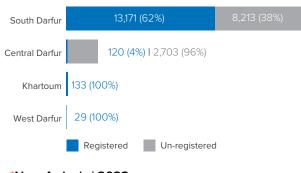
57%



The spark of inter-communal violence in September 2019 have led refugees from Central African Republic (CAR) to flee to safety in Sudan.

With more than 10,000 refugees arriving in 2020 and the situation along the CAR-Sudan border remaining tense and volatile, UNHCR has revised its planning figure for arrivals from CAR to 10,000 individuals by end of 2021.

## CAR Refugees and Asylum-seekers Per State



#### \*New Arrivals | 2023

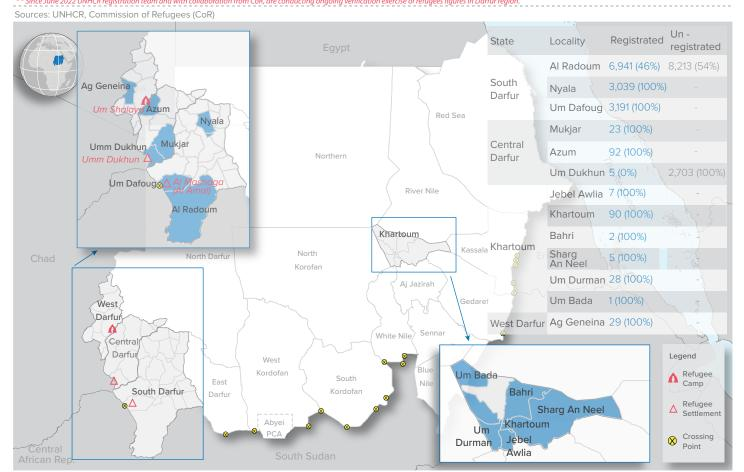
0

0

Total arrivals in 2023

Total arrivals in Jan 2023

Female Male Jan Feb Mar Apr May Jun Jul Aug Sep Oct Nov Dec June 2022 UNHCR registration team and with collaboration from CoR, are conducting ongoing verification exercise of refugees figures in Darfur region. <sup>3</sup> Population distribution statistics are based on registered individuals only.



The boundaries and names shown and the designations used on this map do not imply official endorsement or acceptance by the United Nations. Abyei region: Final status of the Abyei area is not yet determined.

This document and further information are available on UNHCR Sudan data-portal, please click on the link https://data2.unhcr.org/en/country/sdn, or scan the QR code For Feedback Contact: UNHCR, Information Management Unit, SUDKHIM@unhcr.org

