

South Sudanese Refugees in Sudan

as of 28 February 2023

South Sudanese Refugees and Asylum-seekers¹

802,748

267,583

3 Average Family Size

▲ Open Area

Crossing Point

Registration Status

633,185

9,293
Household registration

160,270

Un-registered

Population Distribution

36% of population registration live in camps —



Persons With Disabilities

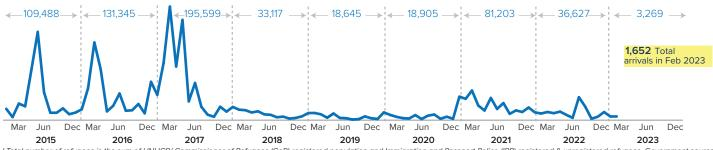


are persons with disabilities Unaccompanied and Separated Children

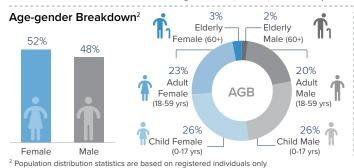


11,280

Monthly Arrival Trends (2015-2023)



¹ Total number of refugees is the sum of UNHCR/ Commissioner of Refugees (CoR) registered population and Immigration and Passport Police (IPP) registered & unregistered refugees. Government sources estimate a total of 1.3 million South Sudanese refugees in Sudan; however, these data require verification.



Reproductive- age Women/Girls²



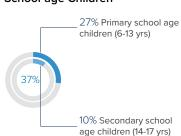
Household Distribution²



52% Women headed-household

1% Children headed-household





Arrivals Per State White Nile 20% White Nile Khartoum 21% West Kordofan East Darfur East Darfur West Kordofar South Kordofan 180 Red Sea Northern South Kordofan 7% | 24% 3.450 South Darfur 1,118 This month's arrivals North Darfur With previous month's arrivals in 2023 South Darfur 98% | 2% River Nile 3,707 Al Gezira Khartoum North Kordofan 191,181 Kassala North Darfur 4.036 Sennar 100% 34 219 North Kordofan 9,791 Gedaref 100% Aj Jazirah West 16,054 100% White Nile Gedaref Darfur 286,799 4,833 385 Sennar Nile River 100% 8,825 Central West Blue Nile 100% Darfur Kordofan 510 67,613 Red Sea South 100% Blue Nile South Kordofan East 3,584 Northern ^Darfur Darfur 44,287 A Refugee Camp 27,035 95,324 Central Darfur

West Darfur 100%

The boundaries and names shown and the designations used on this map do not imply official endorsement or acceptance by the Cupited Nations.

Abyei region: Final status-of the Abyei area is not yet determined.

Abyei PCA